

KENYA INSTITUTE OF CURRICULUM DEVELOPMENT

A Skilled and Ethical Society

JUNIOR SCHOOL CURRICULUM DESIGN

ENGLISH

GRADE 7

First Published in 2022

All rights reserved. No part of this book may be reproduced, stored in a retrieval system or transcribed, in any form or by any means, electronic, mechanical, photocopying, recording or otherwise, without the prior written permission of the publisher.

ISBN: 978-9914-43-938-0

Published and printed by Kenya Institute of Curriculum Development

TABLE OF CONTENTS

TABLE OF CONTENTS	ii
NATIONAL GOALS OF EDUCATION	iv
LESSON ALLOCATION AT JUNIOR SCHOOL	vi
LEARNING OUTCOMES FOR JUNIOR SCHOOL	.vii
ESSENCE STATEMENT	.vii
SUBJECT GENERAL LEARNING OUTCOMES	viii
THEME 1.0: PERSONAL RESPONSIBILITY	9
THEME 2.0: SCIENCE AND HEALTH EDUCATION	.19
THEME 3.0: HYGIENE	.29
THEME 4.0: LEADERSHIP	.37
THEME 5.0: FAMILY	
THEME 6.0: DRUG AND SUBSTANCE ABUSE	
THEME 7.0: NATURAL RESOURCES – FORESTS	.65
THEME 8.0: TRAVEL	.77
THEME 9.0: HEROES AND HEROINES - KENYA	.85
THEME 10.0: MUSIC	.95
THEME 11.0: PROFESSIONS	105
THEME 12.0: TRADITIONAL FASHION	112
THEME 13.0: LAND TRAVEL	120
THEME 14.0: SPORTS - OUTDOOR GAMES1	130
THEME 15.0: TOURIST ATTRACTION SITES - KENYA1	139
GUIDELINES FOR INTEGRATING CSL AT JUNIOR SCHOOL1	150
APPENDIX 1: SUGGESTED ASSESSMENT METHODS	157
APPENDIX 2 SUGGESTED LEARNING RESOURCES	159





NATIONAL GOALS OF EDUCATION

Education in Kenya should:

i) Foster nationalism and patriotism and promote national unity.

Kenya's people belong to different communities, races and religions, but these differences need not divide them. They must be able to live and interact as Kenyans. Education's paramount duty is to help young people acquire this sense of nationhood by removing conflicts and promoting positive attitudes of mutual respect that enable them to live together in harmony and foster patriotism in order to make a positive contribution to the life of the nation.

ii) Promote the social, economic, technological, and industrial needs for national development.

Education should prepare the youth of the country to play an effective and productive role in the life of the nation.

a) Social Needs

Education in Kenya must prepare children for changes in attitudes and relationships necessary for the smooth progress of a rapidly developing modern economy. There is bound to be a silent social revolution following in the wake of rapid modernisation. Education should assist our youth in adapting to this change.

b) Economic Needs

Education in Kenya should produce citizens with the skills, knowledge, expertise, and personal qualities required to support a growing economy. Kenya is building up a modern and independent economy that needs an adequate and relevant domestic workforce.

c) Technological and Industrial Needs

Education in Kenya should provide learners with the necessary skills and attitudes for industrial development. Kenya recognises the rapid industrial and technological changes, especially in the developed world. We can only be part of this development if our education system focuses on the knowledge, skills, and attitudes that will prepare our young people for these changing global trends.

iii) Promote individual development and self-fulfillment



Education should provide opportunities for the fullest development of individual talents and personalities. It should help children to develop their potential interests and abilities. A vital aspect of individual development is the building of character.

iv) Promote sound moral and religious values.

Education should provide for the development of knowledge, skills, and attitudes that will enhance the acquisition of sound moral values and help children grow into self-disciplined, self-reliant, and integrated citizens.

v) Promote social equality and responsibility.

Education should promote social equality and foster a sense of social responsibility within an education system that provides equal educational opportunities. It should give all children varied and challenging opportunities for collective activities and corporate social service irrespective of gender, ability, or geographical environment.

vi) Promote respect for and development of Kenya's rich and varied cultures.

Education should instill in the youth of Kenya an understanding of past and present cultures and their valid place in contemporary society. Children should be able to blend the best of traditional values with the changing requirements that must follow rapid development to build a stable and modern society.

vii) Promote international consciousness and foster positive attitudes towards other nations.

Kenya is part of the international community. It is part of the complicated and interdependent network of peoples and nations. Education should therefore lead the youth of the country to accept membership in this international community with all the obligations, responsibilities, rights and benefits that this membership entails.

viii. Promote positive attitudes towards good health and environmental protection.

Education should inculcate in young people the value of good health for them to avoid indulging in activities that will lead to physical or mental ill health. It should foster positive attitudes towards environmental development and conservation. It should lead the youth of Kenya to appreciate the need for a healthy environment.



LESSON ALLOCATION AT JUNIOR SCHOOL

S/No	Learning Area	Number of Lessons
1.	English	5
2.	Kiswahili / Kenya Sign Language	4
3.	Mathematics	5
4.	Religious Education	4
5.	Social Studies	4
6.	Integrated Science	5
7.	Pre-Technical Studies	4
8.	Agriculture and Nutrition	4
9.	Creative Arts and Sports	5
	Pastoral Religious Education	1
Total		40 +1

LEARNING OUTCOMES FOR JUNIOR SCHOOL

By end of Junior School, the learner should be able to:

- 1. Apply literacy, numeracy and logical thinking skills for appropriate self-expression.
- 2. Communicate effectively, verbally and non-verbally, in diverse contexts.
- 3. Demonstrate social skills, spiritual and moral values for peaceful co-existence.
- 4. Explore, manipulate, manage and conserve the environment effectively for learning and sustainable development.
- 5. Practise relevant hygiene, sanitation and nutrition skills to promote health.
- 6. Demonstrate ethical behaviour and exhibit good citizenship as a civic responsibility.
- 7. Appreciate the country's rich and diverse cultural heritage for harmonious co-existence.
- 8. Manage pertinent and contemporary issues in society effectively.
- 9. Apply digital literacy skills for communication and learning.

ESSENCE STATEMENT

The Constitution of Kenya 2010 accords English the status of one of the official languages. According to the Language in Education Policy of 1976, English is the language of instruction from Grade Four onwards, including in colleges and universities. In addition, English is a language of communication at both local and international levels. Mastery of English enhances access to academic, social, and professional opportunities. The English subject at the junior school level will expose learners to both knowledge and use of the English language and literary appreciation. It will build on the competencies acquired at the upper primary school level in Listening, Speaking, Reading, Writing, and Grammar in Use.

By the end of the Junior level, learners will be expected to be proficient in the English language for further learning and training, and their day-to-day interactions. Learners will be provided with appropriate varied experiences in listening, Speaking, Reading, Writing, and Grammar in Use to develop linguistic and communicative competence. They will also be expected to interact with print and non-print language and literary material both in and outside the classroom for enhanced mastery of the language.



English will lay a firm foundation for the learners' efficient and effective use of the language as a communication tool and the medium of instruction at Senior School. In addition, it will be a stepping stone for further study of English, Literature in English, and other pathways.

SUBJECT GENERAL LEARNING OUTCOMES

By the end of the Junior School level, the learner should be able to:

- 1. listen and respond appropriately to relevant information in a variety of contexts,
- 2. read a wide variety of texts fluently, accurately, and interpretively for lifelong learning,
- 3. develop critical thinking skills for life,
- 4. read and analyse literary material and relate them to real-life experiences,
- 5. develop a lifelong interest in reading a wide range of subjects,
- 6. use grammatical forms to communicate appropriately in different settings,
- 7. write texts legibly, creatively, and cohesively to empower them for life
- 8. apply digital literacy skills to enhance proficiency in English,
- 9. appreciate the role of English as a medium for creativity and talent development.



Strand	Sub strand	Specific Learning Outcomes	Suggested Learning Experiences	Key Inquiry Question(s)
1.1 Listening and Speaking	1.1.1 Conversational Skills: Polite Language (2 lessons)	By the end of the sub strand, the learner should be able to: a) identify polite expressions used in the introduction of self and others, b) use polite expressions in the introduction of self and others in different speaking contexts, c) model respectful behaviour during introductions.	 The learner is guided to: make a list of necessary details about people that one needs to know for effective introduction, brainstorm different types of introduction, list polite expressions that can be used during the introduction, match polite expressions to corresponding types of introduction, discuss reasons for using polite language in introductions, use games such as 'catch the ball' for the introduction of others, role-play different contexts of self-introduction with peers, 	1. Why is it important for people to introduce themselves?



	review an audio or video recording of formal and	
	informal introductions.	

Core Competencies

• Communication is developed as the learner listens critically and speaks clearly and effectively during role play of self-introduction with peers.

Pertinent and Contemporary Issues (PCIs)

- Peace education is enhanced as the learner uses games such as 'catch the ball" for the introduction of others.
- Effective communication is enhanced as the learner uses polite language during introductions.

Values:

• Respect is developed as learners acknowledges diverse opinions while brainstorming different types of introduction with peers.

Link to other subjects:

• The learner is able to use the concept of polite language while working with peers in various subjects such as Religious Education.



Strand St	ub strand	Specific Learning	Suggested Learning Experiences	Key Inquiry
		Outcomes		Question(s)
0	2.1 Extensive	By the end of the sub	The learner is guided to:	1. How can you
In R	eading: ndependent eading 2 lessons)	strand, the learner should be able to: (a) identify a variety of texts for independent reading, (b) read selected materials for information and enjoyment, (c) appreciate the value of independent reading in lifelong	 think-pair-share on the factors to consider when selecting reading material, select appropriate reading materials related to personal responsibility set and share reading goals for the session, read selected print and non-print materials independently, observe good reading habits, keep a portfolio or a journal of their experiences during the reading session, conduct peer review of the portfolios and journals kept. 	ensure that you benefit from a reading session?

• Critical Thinking and Problem Solving is developed as learner searches, collects, processes, and uses information from selected texts.



Pertinent and Contemporary Issues (PCIs)

• Effective Communication is enhanced as learner shares their experiences during the think-pair-share activity with peers.

Values:

- Respect is developed as learners avoid distracting others by observing good reading habits.
- Responsibility is nurtured as the learner is guided in selecting material that they consider appropriate for self and as they track personal progress.

Link to other subjects:

• The learner uses the concept of independent reading in many subjects such as Agriculture and Nutrition.

Strand	Sub strand	Specific Learning	Suggested Learning Experiences	Key Inquiry
		Outcomes		Question(s)
1.3 Grammar	1.3.1 Word	By the end of the sub-	The learner is guided to:	1. Why is it
In Use	Classes:	strand, the learner should	• read a print or non-print text,	important to
	Nouns (2 lessons)	be able to: a) identify the different types of nouns from a print or digital text, b) use different types of nouns in sentences, c) appreciate the role of correct grammar in written and spoken communication.	 identify common, proper, concrete, and abstract nouns, work with peers to search online for examples of the common, proper, concrete, and abstract nouns, and compile a list of the nouns, listen to a poem or a story and categorise the nouns used, 	identify items by name?



	 mention examples of common, proper, concrete and abstract nouns in the classroom and school, construct sentences using common, proper, concrete, and abstract nouns, complete substitution tables with the different types of nouns, engage in language games such as scrabble, puzzles, code words, and guessing games, write and display stories, songs, or poems featuring the different types of nouns.
--	---

• Learning to Learn is enhanced as the learner is motivated to learn continuously and work collaboratively while engaging in language games such as scrabble, puzzles, code words, and guessing games on nouns.

Pertinent and Contemporary Issues (PCIs)

• Digital Citizenship and Cyber wellness is enhanced as the learner searches online for examples of common proper and concrete nouns.

Values:

• Harmony is fostered as the learner engages in pair games and searches online for example of concrete, proper and common nouns.



• Patriotism: is promoted as learners identify with their locality as they talk about people, places, and institutions in their community.

Link to other subjects:

• The learner uses the concept of nouns in learning other languages such as Kiswahili.





• Creativity and imagination is enhanced as the learner undertakes the task of retelling a trickster narrative.

Pertinent and Contemporary Issues (PCIs)

• Effective communication is enhanced as the learner retells trickster narratives.

Values:

• Integrity is enhanced as learner relates the moral in the trickster narrative to real-life situations.

Link to other subjects:

• The learner is able to relate the concept of moral lessons to other learning areas such as Social Studies.

Strand	Sub strand	Specific Learning	Suggested Learning Experiences	Key Inquiry
		Outcomes		Question(s)
1.5.	1.5.1	By the end of the sub	The learner is guided to:	1. Why should we
Writing	Handwriting:	strand, the learner should be	• listen to an audio clip on the	write legibly and
	Legibility and	able to:	importance of developing legible	clearly?
	Neatness	a) describe features of	and neat handwriting	
		legible and neat	• study written samples of legible	
	(1 lesson)	handwriting for	and neat handwriting featuring all	
		efficient writing,	letters of the alphabet and short	
		b) write texts legibly and	texts	
		neatly for effective	• discuss the features of legible and	
		communication,	neat handwriting, including	
			shaping letters, joining and	
			spacing letters and words	



c) acknowledge the importance of writing neatly and legibly.	 practise handwriting games such as blind writing, speed writing, and letter stations suggest ways of correcting bad handwriting habits such as joining letters and words inappropriately copy given texts on the theme of personal responsibility on charts and display for peer evaluation and correction write short paragraphs legibly and neatly, and share with peers for peer review.
--	--

• Learning to Learn is developed as the learner collaborates with peers to suggest ways of correcting bad handwriting habits.

Pertinent and Contemporary Issues (PCIs)

• Effective communication developed as the learner writes short paragraphs legibly and shares with peers.

Values:

- Respect is achieved as learners copy given texts on the theme of personal responsibility and display on charts for peer evaluation and correction.
- Social justice is enhanced as the learner fosters non-discrimination while reviewing each other's written work.

Link to other subjects:



• The learner relates the concept of legible and neat handwriting to their learning in Kiswahili.



Strand	Sub strand	Specific Learning	Suggested Learning	Key Inquiry
2.1 Listening and Speaking	2.1.1 Oral Presentations: Oral Narratives (1 lesson)	Outcomes By the end of the sub strand, the learner should be able to: a) outline the oral narrative performance techniques for effective delivery, b) use oral narrative techniques during the performance, c) appreciate the importance of performance techniques in the successful delivery of oral material.	 Experiences The learner is guided to: watch live or recorded oral performances of narratives as a class, search online or offline for information on performance techniques, in pairs, and make presentations to peers, discuss the oral performance techniques, perform oral narratives while peers watch, record, and then give feedback, compose oral narratives and suggest to peers the most suitable ways of performing 	Question(s) 1. What makes one a good storyteller?



• Creativity and Imagination is developed as learner undertakes tasks such as creating and retelling narratives, which require remembering scenarios

Pertinent and Contemporary Issues (PCIs)

• Environmental conservation is enhanced as learner performs narratives on the need to take care of the environment.

Values:

• Patriotism is achieved as learners compose and perform narratives on national values.

Link to other subjects:

The skill of making presentations relates to showcasing of presentations in Creative Arts and Sports.



Strand	Sub strand	Specific Learning	Suggested Learning	Key Inquiry
		Outcomes	Experiences	Question(s)
2.2 Reading	2.2.1 Intensive reading: Simple poems (2 lessons)	By the end of the sub strand, the learner should be able to: a) distinguish between poems and other literary genres, b) recite a variety of simple poems for enjoyment, c) collaborate in poetry recitation for enjoyment and learning.	 The learner is guided to: listen and respond to live or recorded poetry recitation, discuss what makes reading simple poems interesting, pick out poems from a variety of texts and read them out aloud, recite poems that address science and health issues such as HIV and AIDS, provide feedback to peers and seek help where necessary. 	1. How are poems different from other forms of literary genres?

• Self-efficacy is enhanced as learners recite poems on HIV and AIDS with confidence.

Pertinent and Contemporary Issues (PCIs)

• Health education is promoted as learners recite poems that address health issues such as HIV and AIDS.



Values:

- Peace is enhanced as learners work in teams during the poetry recitation.
- Social justice is developed as learners recite poems that promote fairness in society.

Link to other subjects:

• The learner relates the skills of recitation to performance techniques in other learning areas such as Creative Arts and Sports.

Strand	Sub strand	Specific Learning Outcomes	Suggested Learning Experiences	Key Inquiry Question(s)
2.3 Grammar in Use	2.3.1 Word Classes: Nouns	By the end of the sub strand, the learner should be able to: a) identify count, non-count, singular, and plural nouns from a variety of texts, b) use count, non-count, singular, and plural nouns	 The learner is guided to: search for examples of the count, non-count, singular, and plural nouns from the internet, write them and post them on the class reading wall, listen to an audio text on the theme 	1. How can you group things that cannot be counted?
	lessons)	in sentences, c) appreciate the importance of the correct use of nouns in communication.	of science and health education, and pick out the target nouns,	

platforms.		 pick out count, non-count, singular, and plural nouns from newspapers and magazine articles, identify objects in the classroom and categorise them as count or non-count nouns, change singular nouns to plural and vice versa, construct sentences using the specified types of nouns orally and in writing, work with peers to complete crossword puzzles with the target nouns, work with peers to create posters using the learnt nouns, and post them on the class reading wall or share using digital learning
------------	--	---

• Collaboration is achieved as the learner creates posters and poems, and shares them on the classroom wall or through digital learning platforms. This enhances teamwork among the learners.



Pertinent and Contemporary Issues (PCIs)

- Effective communication is achieved as the learner uses nouns in varied contexts correctly.
- Health Education is promoted as the learner listens to an audio text on health issues.

Values:

- Unity is enhanced as learners work together to identify the different types of nouns in the classroom.
- Respect is achieved as learners take turns to work with peers to create posters using the learnt nouns.

Link to other subjects:

• The learner relates the concept of count and non-count nouns to their learning of nouns in Kiswahili.



Strand	Sub strand	Specific Learning Outcomes	Suggested Learning Experiences	Key Inquiry Question(s)
2.4 Reading	2.4.1 Intensive Reading: Class Reader (2 lessons)	By the end of the sub strand, the learner should be able to: a) explain the different parts that aid in previewing a book, b) describe the author and the setting of the text in terms of time and place, c) underscore the value of reading for lifelong learning.	 The learner is guided to: study the cover page of a class reader, read the blurb and highlight the outstanding features, discuss the title of the class reader, research online for more information about the author and the setting of the story, make oral presentations to the class on their findings from the research, identify words, images, and details that describe the setting in terms of place and time, design a graphic organiser such as a mind map or tree map to identify the setting, share and give feedback using summary charts such as what I know where I learned it - what I want to know - what I learned (K-W-W-L) 	1. Why should we not judge a book by its cover?



chart to visualise what has been learned, make short notes on the setting and	
author.	

- Learning to Learn is enhanced as learners build on their learning experiences through analysis of the setting and research on the author.
- Critical thinking is developed as learners explore the links between different events through tasks like creating graphic organisers that cultivate high-order thinking skills.
- Problem-solving is archived as learner conducts research online to obtain more information about the author and the setting of the story.

Pertinent and Contemporary Issues (PCIs)

• Creative thinking is developed as the learner creates charts to summarise what they have learned.

Values:

• Unity is enhanced as the learner develops skills for working in harmony with others while participating.

Link to other subjects:

• The learner relates the skill of intensive reading to their reading of class readers in Kiswahili.



Strand	Sub-Strand	Specific Learning Outcomes	Suggested Learning Experiences	Key Inquiry Question(s)
2.5 Writing	2.5.1 Mechanics of Writing: Punctuation Marks (2 lessons)	By the end of the sub strand, the learner should be able to: a) recognise the full stop, exclamation mark, and question mark in texts, b) use the full stop, exclamation mark, and question mark in sentences, c) acknowledge the importance of punctuating sentences accurately.	 The learner is guided to: read print or non-print text and identify the <i>full stop</i>, <i>exclamation mark</i>, and question mark, punctuate a text using the target punctuation marks, write a short story or dialogue on the theme of science and health education using the full stop, exclamation mark, and question mark, where necessary, engage in online or offline punctuation games with peers, create and display posters or charts with punctuated sentences for peer review and revision role-play well-punctuated dialogues and record, discuss the effectiveness of punctuation marks in expressing meaning. 	1. Why is it important to punctuate a text?

- Digital literacy is developed as learners use digital devices as they play online games and record dialogues.
- Self-efficacy is achieved as learners pay attention to detail while role-playing and recording dialogues.

Pertinent and Contemporary Issues (PCIs)

- Effective communication is exhibited through well-punctuated texts.
- Social skills are enhanced as learners discuss the effectiveness of punctuation marks in expressing meaning.

Values:

 Unity is achieved as learners give each other feedback on charts and posters featuring the use of punctuation marks.

Link to other subjects:

• The learner relates the concept of proper punctuation in other learning areas such as Kiswahili.



THEME 3.0: H	THEME 3.0: HYGIENE					
Strand	Sub strand	Specific Learning Outcomes	Suggested Learning Experiences	Key Inquiry Question(s)		
3.1 Listening and Speaking	3.1.1 Listening for the main idea (2 lessons)	By the end of the sub strand, the learner should be able to: a) identify the main idea from varied descriptive texts, b) pick out specific information from varied descriptive texts, c) acknowledge the importance of listening skills in communication.	 The learner is guided to: listen to audio recordings on hygiene and identify <i>the main idea</i>, listen for <i>specific information</i> from the audio recording on hygiene and take notes, search online and offline for expressions that signal the main ideas, such as; this talk is about I will talk about, watch a video describing a 	1. What can you do to ensure you capture the main ideas from a speaker?		
			watch a video describing a process, a person, or an object and pick out specific information,			



listen to peers read descriptive texts, and note down the main ideas in turns.	
--	--

- Communication is enhanced as the learner listens keenly and responds to descriptive texts.
- Digital literacy is achieved as the learner uses digital devices to search online for expressions that signal the main idea and specific information.

Pertinent and Contemporary Issues (PCIs)

• Health education - personal hygiene as the learner listens to audio texts on hygiene.

Values:

• Respect is enhanced as the learner listens keenly to peers read descriptive texts and note the main ideas.

Link to other subjects:

• The learner relates the concept of listening for main idea and specific information for lifelong learning.



Strand	Sub strand	Specific Learning Outcomes	Suggested Learning Experiences	Key Inquiry Question(s)
3.2 Reading	3.2.1. Reading: Information and Meaning (1 lesson)	By the end of the sub strand, the learner should be able to: a) distinguish between reading for information and reading for meaning, b) infer the meaning of words and phrases from varied texts, c) appreciate the importance of reading for information and meaning.	 The learner is guided to: distinguish between reading for information and reading for meaning, collaborate with peers to scan through a text and identify text features (such as title, subtitles), read texts on issues such as hygiene, safety, and security and organise the information by making notes, infer and share, the meaning of words from varied texts, use the words to construct 	1. How would you tell the meaning of a word in a passage?
			sentences to convey information and meaning, • fill in crossword puzzles using words learned.	



• Collaboration is promoted as the learner infers and shares the meaning of words.

Pertinent and Contemporary Issues (PCIs):

• Health and Safety is achieved as learner reads texts on issues such as hygiene, safety, and security

Values:

• Respect is enhanced as the learner shares ideas as they work with peers to infer meanings of words

Link to other subjects:

• The learner relates the skill of reading for information and meaning to other language learning areas such as Kiswahili.



Strand	Sub strand	Specific Learning	Suggested Learning Experiences	Key Inquiry
		Outcomes		Question(s)
3.3 Grammar	3.3.1 Verbs	By the end of the sub	The learner is guided to:	1. Why is it
3.3 Grammar In Use	3.3.1 Verbs and Tense (2 lessons)	strand, the learner should be able to: a) identify regular and irregular verbs in sentences, b) use regular and irregular verbs to construct sentences using the past, present, and future	 search online and offline for information on verbs and their tenses, listen to texts read by the teacher on verbs and their tenses, identify and group verbs with similar endings such as: -ing, -ed, -ied, -d from passages on the theme of hygiene, identify the tenses of the verbs in sentences, construct sentences using verbs in the 	1. Why is it important to use correct tenses in communicat ion?
		tenses, c) appreciate the correct use of verbs and tenses for effective communication.	 correct tenses, participate in a language game on tenses, engage in conversations in pairs using verbs in various tenses, review their peers' use of tense in the conversations and give feedback. 	

• Communication and collaboration are developed as the learner engages in conversations in pairs using verbs in various tenses.



Pertinent and Contemporary Issues (PCIs)

• Effective communication is enhanced as the learner constructs sentences using verbs and tenses correctly.

Values:

• Respect is inculcated as the learner reviews peers' use of tenses.

Link to other subjects:

• The learner relates the correct use of verbs and tenses to correct language use when writing their essays in subjects such as Religious Education.

Strand	Sub strand	Specific Learning	Suggested Learning Experiences	Key Inquiry
		Outcomes		Question(s)
3.4. Reading	3.4.1	By the end of the sub	The learner is guided to:	1. Why do people
	Intensive	strand, the learner should	• source online or offline for different	write poems?
	Reading:	be able to:	poems and note the titles and the poets	2. What makes a
	Poetry	a) explain the structure	while observing integrity and cyber	poem
		of poems,	safety,	interesting?
	(2 lessons)	b) analyse the structure	• brainstorm on the parts of a poem,	_
		of varied simple	• read short poems addressing issues such	
		poems,	as personal hygiene, HIV and AIDS,	
		c) read short poems	and COVID-19,	
		addressing varied	 analyse how poems are broken into 	
		societal issues,	stanzas and stanzas into lines,	



d) appreciate the poem's structure in communicating a message.	 study varied poems and present their different structures using graphic organisers, compare the structures of different poems, relate the poem's structure to the poem's message.
--	---

• Digital literacy is achieved as the learner uses digital devices to search sources online for different poems and notes the titles and the poets, while observing cyber safety.

Pertinent and Contemporary Issues (PCIs)

- Health Education is promoted as the learner tackles poems on issues such as personal hygiene, HIV and AIDS, and COVID-19
- Cyber Safety is promoted as the learner sources online or offline for poems.

Values:

• Integrity is achieved as the learner searches online or offline for poems while observing cyber security.

Link to other subjects

The learner relates the structure of poems to other learning areas such as Kiswahili and Performing Arts.

Strand	Sub strand	Specific Learning	Suggested Learning Experiences	Key Inquiry
		Outcomes		Question(s)



3.5 Writing	3.5.1 Writing Narrative Paragraphs (1 lesson)	By the end of the sub strand, the learner should be able to: a) identify the parts of a narrative paragraph, b) compose a narrative paragraph with the	 The learner is guided to: identify parts of a well-written paragraph specifically, an introduction, necessary details, and a conclusion, read samples of <i>narrative paragraphs</i> provided by the teacher and discuss the flow of ideas, 	1. Why do we write paragraphs?
		appropriate structure, c) acknowledge the significance of paragraphing in written communication.	 write a paragraph using a digital device about issues such as hygiene, safety, and security, present the paragraphs in class for peer review. 	

- Communication is enhanced as the learner composes a narrative paragraph and reviews peers' work.
- Creativity and imagination are developed as the learner writes narrative paragraphs and shares with peers.

Pertinent and Contemporary Issues (PCIs)

• Social cohesion is enhanced as the learner presents the narrative paragraph for peer review.

Values:

• Respect is promoted as the learner gives feedback on the narrative paragraphs they have reviewed.



Link to other subjects:

• The learner relates the use of digital devices to other learning areas such as Pre-Technical.

THEME 4.0: LEADERSHIP				
Strand	Sub strand	Specific Learning	Suggested Learning	Key Inquiry
		Outcomes	Experiences	Questions
				4 777
4.1	4.1.1 Listening	By the end of the sub	The learner is guided to:	1. What can you
Listening	Comprehension:	strand, the learner should	 listen to an audio text and 	do to ensure
and	Selective	be able to:	decide whether the	you capture
Speaking	Listening (2 lessons)	 a) distinguish between specific and general information from a listening text, b) select specific information from a listening text, c) listen and respond to texts on leadership, 	 information presented is specific or general, search online for audio recordings on leadership and attentively listen to text for specific information, watch a role play and respond to questions, listen to a passage on leadership (good governance) 	relevant information from a speaker?



d) emphasise the value of listening skills in	and answer questions posed by the speaker.	
communication.		

• Critical Thinking is developed as the learner listens and selects general and specific information from oral texts.

Pertinent and Contemporary Issues (PCIs)

- Good governance is enhanced as the learner listens to texts on leadership.
- Effective communication is achieved as the learner listens and responds to audio texts on good governance.

Values:

- Integrity is promoted as the learner nurtures discipline while listening to texts on good governance.
- Social justice is enhanced as the learner learns the need for fairness while listening to oral texts on leadership.

Link to other subjects:

• The learner relates selective listening to their learning in Kiswahili.

Strand	Sub strand	Specific Learning	Suggested Learning Experiences	Key Inquiry
		Outcomes		Questions
4.2. Reading	4.2.1	By the end of the sub	The learner is guided to:	1. How can you
	Intensive	strand, the learner	 search online and watch 	improve your
	Reading	should be able to:	appropriate video clips on the	reading?
		a) discuss the identified	selected reading strategies: reading	_
	(2 lessons)	reading strategies,	for main ideas and reading for	
			details,	



b) c)	select main ideas and details from a variety of written texts, acknowledge the importance of reading for main ideas and details as a comprehension skill.	•	read and underline the main ideas and details in texts on issues such as gender roles in leadership, and review each other's work, share ideas on how they can use the selected reading strategies, fill in substitution tables with specific details from texts, in pairs, complete a mind map with a focus on the main idea and details.		
-------	---	---	--	--	--

- Learning to learn is developed as the learner shares what they have learnt using a mind map showing the main idea and details.
- Digital literacy is enhanced as the learner manipulates digital devices while searching online and watching appropriate video clips on the selected reading strategies.

Pertinent and Contemporary Issues (PCIs)

• Gender roles in leadership are enhanced as the learner reads and underlines the main ideas and details in texts focusing on leadership.

Values:

• Unity is achieved as the learner works together with peers to complete the mind map.

Link to other subjects:

• The learner relates the skill of selecting main idea and specific detail to learning areas such as Religious Education.



Strand	Sub strand	Specific Learning Outcomes	Suggested Learning Experiences	Key Inquiry Questions
4.3 Grammar	4.3.1 Verbs and Tense (2lessons)	By the end of the sub strand, the learner should be able to: a) identify verbs in the simple present and simple past tense in a text, b) write sentences using the simple present tense, c) write sentences using the simple past tense, d) advocate appropriate use of tense in communication.	 The learner is guided to: underline verbs in simple present and simple past tense in a text reflect on the formation of simple present and simple past tense forms of verbs construct and share sentences on a variety of issues, including leadership, using verbs in the appropriate tense type the constructed sentences using a digital device search online or offline for verbs used in simple present and simple past tense from a variety of texts 	1. Why is it necessary to indicate when an activity takes place?

 complete sentences using the correct tense of the given verbs create and display charts showing words in their simple present and past tense play language games using
verbs in the present and past
tense.

• Self-efficacy is developed as the learner builds on their learning experiences while constructing grammatically correct sentences and using them in oral communication.

Pertinent and Contemporary Issues (PCIs)

- Effective communication is enhanced as the learner uses the appropriate tense to discuss leadership.
- Good governance is enhanced as the learner constructs sentences on leadership.

Values:

• Integrity is enhanced as the learner constructs sentences on leadership.

Link to other subjects:

• The learner relates the concept of tense to their learning in Kiswahili.



Strand St		Specific Learning	Suggested Learning	Key Inquiry
		Outcomes	Experiences	Question(s)
4.4 Reading 4.1 In R	A.4.1 Intensive Reading: Class Readers 2 lessons)	Outcomes By the end of the sub strand the learner should be able to: a) identify the main characters in a class reader, b) explain how the characters make the story flow, c) make predictions based on the title and the sections read, d) appreciate the role of characters in the class reader.	Experiences The learner is guided to: • read a section of a class reader and identify the main characters, • discuss predictions made from the title and the sections read, • participate in a reader's theatre and read portions of the class reader, • outline the things done by each character studied in the section, • discuss how the characters make the story flow, • write a summary about how	Question(s) 1. What would you consider when selecting a storybook to read?

• Learning to learn is developed as the learner shares ideas on how the characters make the story flow.

• Critical thinking is developed as the learner makes predictions from the title and the section read.

Pertinent and Contemporary Issues (PCIs)

• Critical thinking is enhanced as the learner discusses how characters contribute to the flow of the story.

Values:

• Responsibility is enhanced as the learner writes a summary based on the main character.

Link to other subjects:

• The learner relates the concept of prediction to their learning in Integrated Science.



Strand	Sub strand	Specific Learning	Suggested Learning Experiences	Key Inquiry
		Outcomes		Question(s)
4.5 Writing	4.5.1	By the end of the sub strand,	The learner is guided to:	1. How can
	Paragraphing:	the learner should be able to:	• share ideas on <i>examples</i> and	you organise
	Using examples	a) outline examples and	incidents that can be included in a	your ideas
	and incidents	incidents to include in a	paragraph,	logically?
		paragraph,	• collaborate with peers to develop a	
		b) create a well-developed	paragraph on leadership using the	
	(2 lessons)	paragraph using	ideas generated in their earlier	
		examples and incidents,	discussion,	
		c) appreciate the importance	• present their paragraphs in class for	
		of well-written	peer review,	
		paragraphs in writing.	use mind maps to generate	
			examples and incidents for sample	
			paragraphs,	
			compose a paragraph based on	
			suggested examples and incidents.	

• Creativity and imagination are enhanced as the learner creates a paragraph and makes connections between similar and related incidents.

Pertinent and Contemporary Issues (PCIs)

• Diversity is developed as the learner collaborates with others to create a paragraph on leadership.

Values:



• Love is enhanced as the learner shows care and compassion when reviewing paragraphs written by peers.

Link to other subjects:

• All language subjects as the learner organises ideas in writing paragraphs.

THEME 5.0: FAMILY

Strand	Sub strand	Specific Learning Outcomes	Suggested Learning Experiences	Key Inquiry Question(s)
5.1 Listening and Speaking	5.1.1 Pronunciation: Sounds and Word Stress (2 lessons)	By the end of the sub strand the learner should be able to: a) identify the consonant and vowel sounds in words, b) articulate consonants and vowel sounds for oral fluency, c) distinguish the meaning of words on the basis of stress, d) advocate the role of correct pronunciation in communication.	 The learner is guided to: pronounce the consonant sounds /p/, /b/, /k/ and /g/ from a text, practise saying the short /i/ and the long /i:/ sounds in pairs, watch and listen to an audio-visual recording featuring selected consonants and vowel sounds, work with peers to make a recording featuring learned sounds, practise saying words with the sounds/p/ as in pin; /b/ as in bean, /k/ as in kin; /g/ as in goat, /i/ as in bin; and /i:/ as in seen correctly, 	1. Why is it important to articulate sounds correctly?



 distinguish the meaning of words based on stress, for example, project (verb) project (noun), play language games to distinguish word meaning on basis of stress, practise pronouncing minimal pairs
containing the target sounds.

- Digital Literacy is developed as the learner selects digital technology to watch and listen to audio visual recordings on consonants and vowel sounds
- Communication is developed as learner speaks clearly and effectively while articulating the consonant and vowel sounds correctly.
- Collaboration is developed as the learner actively participates when making recording of the target vowel and consonant sounds.

Pertinent and Contemporary Issues (PCIs)

- Self-esteem is enhanced as the learner practises pronunciation of vowel and consonant sounds.
- Social cohesion is enhanced as the learner makes sentences on family relationships.

Values:

• Unity is enhanced as the learner displays team spirit while working with peers to record words with vowel and consonant sounds.

Link to other subjects:

• The learner relates the concept of correct articulation to their learning in Kiswahili.





Property of the Government of Kenya

Strand	Sub strand	Specific Learning Outcomes	Suggested Learning Experiences	Key Inquiry Question(s)
5.2 Reading	5.2.1 Synonyms and Antonyms (2 lessons)	By the end of the sub strand, the learner should be able to: a) identify synonyms and antonyms of words from written texts, b) spell synonyms and antonyms correctly for writing fluency, c) use synonyms and antonyms in sentences, d) appreciate the importance of correct use of words in communication.	 The learner is guided to: use reference materials such as the encyclopaedia and the dictionary to locate synonyms and antonyms, check the meaning and pronunciation of synonyms and antonyms from the dictionary search for synonyms and antonyms from print and digital texts create a crossword puzzle using synonyms and antonyms and share it online use synonyms and antonyms in sentences match words with their antonyms from a list of words, practise pronouncing synonyms and antonyms in pairs, 	1. Why do we use antonyms and synonyms?



	• design and display a chart with	
	antonyms and synonyms of wor	ds
	correctly spelled.	

- Digital Literacy is developed as the learner interacts with digital devices and uses them to access online encyclopedia and dictionary
- Learning to learn is enhanced as learners work independently when looking up the meanings of words in the dictionary and encyclopedia.

Pertinent and Contemporary Issues (PCIs)

• Social cohesion is enhanced as learners construct sentences on varied issues such as family set- up using synonyms and antonyms of words.

Values:

• Patriotism is enhanced as the learner gains a sense of belonging to the family while constructing sentences using synonyms and antonyms about family.

Link to other subjects:

• The learner relates the concept of synonyms and antonyms to their learning of vocabulary in Kiswahili.



Strand Sub strand	Specific Learning Outcomes	Suggested Learning Experiences	Key Inquiry Question(s)
5.3. Grammar in Use 5.3.1. Comparative and Superlative Adjectives (2 lessons)	By the end of the sub strand the learner should be able to: a) identify comparative and superlative adjectives in texts, b) use comparative and superlative adjectives in communication, c) acknowledge the value of comparative and superlative forms of adjectives in communication.	 The learner is guided to: identify comparative and superlative adjectives from texts, in pairs, search online or offline for examples of comparative and superlative adjectives, construct sentences using comparative and superlative adjectives, play language games featuring adjectives, use a substitution table to complete sentences featuring comparative and superlative adjectives, use flashcards to categorise comparative and superlative 	1. Why is it important to make comparisons in life?



- Learning to learn is developed as the learner organises their learning and searches online or offline for examples of comparative and superlative adjectives.
- Self-efficacy is enhanced as the learner uses flashcards to categorise adjectives into comparatives and superlatives successfully.

Pertinent and Contemporary Issues (PCIs)

• Self-awareness is enhanced as the learner identifies comparative and superlative adjectives from texts on family relationships.

Values:

• Love is nurtured as the learner uses adjectives in the comparative and superlative forms to express family relations.

Link to other subjects:

• The learner relates correct use of comparative and superlative forms to the editing of their written work in all learning areas including Pre-Technical Studies.



Strand Sub-Strand	Specific Learning Outcomes	Suggested Learning Experiences	Key Inquiry Question (s)
5.4. Seading Seading: Oral Narratives (2 Lessons)	strand, the learner should be able to: a) identify heroic characters in legends, b) explain the moral lessons in legends, c) discuss why legends are important in various communities, d) relate the characters in the legends to real life.	 The learner is guided to: predict the actions of characters in <i>legends</i>, read a heroic narrative- (legends) aloud in turns, identify the characters in legends, discuss heroic acts in the legend, relate legends to their actions, identify and discuss the moral lessons learned from legends reflect on the impact of their actions on the society, discuss how to collect narratives from the community, use a mind map to show how the moral lessons in the narrative can be of benefit to the community, research and identify the community needs to be 	1. Why is it important to learn about heroes in society?



addressed through the functional	
reading of legend narratives, collaborate with peers to develop	
legend narratives.	

- Citizenship is enhanced as the learner reads about legends and discusses the moral lessons learned from the legends.
- Critical thinking and problem-solving are developed as the learners prepares and studies instructions on how collecting narratives can be conducted in the community.

Pertinent and Contemporary Issues (PCIs)

• Creative thinking is inculcated as the learner analyses the heroic actions of the characters in the oral narratives.

Values

• Patriotism is enhanced as the learner reflects on the impact of the actions of the heroes and heroines on society.

Link to other subjects:

• The learner relates the learning of moral lessons from oral narratives to their learning in Religious Education.



Strand	Sub strand	Specific Learning Outcomes	Suggested Learning Experiences	Key Inquiry Question(s)
5.5 Writing	5.5.1 Functional Writing: Friendly Letters	By the end of the sub strand, the learner should be able to: a) identify the parts of a friendly letter, b) compose a friendly letter using the correct format, c) Appreciate the role of friendly letters in communication.	 The learners are guided to: read sample friendly letters, identify and underline parts of a friendly letter, create a friendly letter individually, exchange the friendly letter with a peer for feedback, incorporate the feedback obtained from a peer, type the friendly letter on a digital device or display the letter on a chart, display friendly letters for other learners to give feedback. 	1. Why do we write friendly letters?

- Digital literacy is enhanced as the learner interacts with a digital device and uses it to type a friendly letter.
- Communication is developed as the learner practises writing clearly friendly letters.



• Creativity and imagination is enhanced as the learner writes friendly letters.

Values

• Respect is developed as the learner exchanges the friendly letter with a peer for feedback.

Link to other subjects:

• The learner relates the skill of friendly letter writing with letter writing in other languages such as Kiswahili.

THEME 6.0: DI	THEME 6.0: DRUG AND SUBSTANCE ABUSE				
Strand	Sub Strand	Specific Learning	Suggested Learning Experiences	Key Inquiry	
		Outcomes		Question(s)	
6.1 Listening	6.1.1	By the end of the sub	The learner is guided to:		
and Speaking	Conversation	strand, the learner should	watch a live or recorded dialogue	How can you	
	Skills:	be able to:	depicting turn-taking skills and	ensure that you do	
	(2 Lessons)	a) identify verbal and	interrupting politely,	not dominate in a	
		non-verbal forms of	• practise in pairs interrupting	conversation?	
		polite interruptions,	someone politely,		
		b) apply turn-taking	• practise turn taking in a		
		skills in different	conversation with peers,		
		speaking contexts,	1		



- Communication is enhanced as the learner takes turns in real life conversations and role-play.
- Collaboration is developed as the learner practises turn taking in a conversation with peers.

• Health issues are promoted as the learner role plays a dialogue on the effects of Alcohol and substance abuse.

Values:

- Peace is enhanced as the learner practices turn taking and polite interruptions in conversations.
- Respect is developed as the learner practises the skills of turn taking and interrupting politely.

Link to other subjects:

• The skills of turn taking and interrupting politely are relevant during class discussions in all subjects such as Social Studies.

Strand	Sub strand	Specific Learning	Suggested Learning Experiences	Key Inquiry
		Outcomes		Question(s)
6.2 Reading	6.2.1	By the end of the sub	The learner is guided to:	1. Why is it
	Reading:	strand, the learner	• view a variety of video clips featuring	important to read
	Fluency	should be able to:	well-read scripts related to the theme,	fluently?
		a) identify instances	• watch news clips from a favourite	
	(2 lessons)	of expressive	television programme/presenter and	
		reading from a	comment on the presenter's speed,	
		reading or digital	accuracy, and expression,	
		text,	• brainstorm ways of reading effectively,	



expressi c) apprecia importa	eed, ely and with ion, ate the • read a text such as a poem, a narrative, or dialogue with: • with appropriate expressions • with accuracy
expressi c) apprecia importa	on, o with appropriate expressions out the owith accuracy nee of oright speed,
	feedback, engage in a readers' theatre and read a
	poem, narrative, or dialogue, • read a choral verse in pairs or small
	 groups, time himself or herself while reading an excerpt of a text,
	participate in activities that enhance reading fluently, such as reader's theatre,
	paired reading, echo reading, repeated reading and choral reading.

- Learning to learn is developed as the learner builds on own learning experiences by listening and modelling fluent reading.
- Self-efficacy is developed as the learner documents success criteria while timing themselves as they read excerpts in pairs.
- Communication and collaboration is enhanced as the learner recites a choral verse clearly.



• Critical thinking is enhanced as the learner views a video and comments on speaker reader's accuracy, speed, and ability to read with expression.

Values

Respect is achieved as the learner values human dignity while listening to their peers' reading.

Link to other subjects

• The learner relates the skill of fluency in reading with reading demands in other learning areas where reading fluency is demanded such as in Kiswahili.

Stran	nd	Sub Strand	Specific Learning	Suggested Learning Experiences	Key Inquiry
			Outcomes		Question(s)
6.3	Grammar	6.3.1	By the end of the sub	The learner is guided to:	1. Why is it
	in Use	Word Classes:	strand, the learner should	• read a print or non-print text on	important to
		Adverbs	be able to:	drug and substance abuse in	describe where,
			a) identify adverbs of	pairs,	when and how
			time, place, and	• identify the adverbs of time,	events happen?
		(2 lessons)	manner in texts,	place, and manner used in the	
			b) use adverbs of time,	text,	
			place, and manner in		
			different contexts,		



c) acknowledge the value of adverbs of manner, time, and place in communication.	 categorise adverbs of time, place, and manner from word lists or flashcards, construct sentences using adverbs of time, place, and manner, use adverbs of time, place, and manner in a role play, hot seating or simulation and make a video recording, share a story or dialogue featuring adverbs of time, place, and manner.
--	--

- Critical thinking and problem solving is enhanced as the learner thinks of different ways of describing manner, time, and place.
- Learning to learn is developed when the learner organises own learning as they identify and use different types of adverbs.

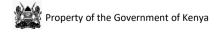
Pertinent and Contemporary Issues (PCIs)

• Health promotion is enhanced when learner reads different print and non-print texts on drug and substance abuse and learns their negative effects.

Values

• Responsibility is developed as the learner records videos and describes the events with peers.

Link to other subjects:



• The learner relates the concepts of adverbs of manner, place and time in their learning in Kiswahili.



Strand	Sub Strand	Specific Learning Outcomes	Suggested Learning Experiences	Key Inquiry Question(s)
6.4 Reading	6.4.1 Oral literature Songs (2 lessons)	By the end of the sub strand, the learner should be able to: a) identify repeated words and phrases in lullabies, b) use appropriate techniques when performing lullabies, c) pick out key messages communicated in lullabies, d) appreciate the importance of lullabies in real life.	 The learner is guided to: listen to audio recordings of lullabies, view videos of lullabies and identify instances of repetition, perform a lullaby and make a recording, pick out key messages communicated in lullabies, share ideas on the key messages that are addressed in lullabies, discuss the functions of lullabies, collaborate to compose songs, sing and record lullabies from their immediate environment, work with peers to create lullabies and perform them in class, identify characters in different lullabies. 	1. How are songs similar to poems?



- Creativity and Imagination is developed as the learner creates lullabies.
- Learning to learn is enhanced as the learner researches information about lullabies.

Healthy relationship is developed as the learner collaborates in singing and recording lullabies from their immediate environment.

Values:

Social justice is achieved as the learner fosters inclusivity while collaborating with peers in singing and recording lullabies from their immediate environment.

Link to other subjects:

The learner relates performing of lullabies to other learning areas such as Creative Arts and Sports.



Strand	Sub Strand	Specific Learning Outcomes	Suggested Learning Experiences	Key Inquiry Question(s)
6.5 Writing	6.5.1 Commonly Misspelt Words (2 lessons)	By the end of the sub strand, the learner should be able to: a) recognise commonly misspelt words in texts, b) use commonly misspelt words correctly in written texts, c) value the relationship between accurate spelling and effective written communication.	 The learner is guided to: mention words that are difficult to spell correctly, work with peers to search for commonly misspelt words from textbooks and online sources, discuss ways of correcting commonly misspelt words, correct texts with wrong spellings of irregular plural nouns, for example, knife-knives; ox-oxen; fox-foxes; child-children; thief-thieves; lady-ladies; monkey-monkeys, and -ing verbs formed from verbs with final -e for example love - loving, dine - dining, explain to peers the effects of correct spelling on written communication, engage in spelling games such as crossword puzzles, 	1. How can we improve our spelling?



	• write a story or dialogue on contemporary issues, for example, keeping my neighbourhood safe, using the commonly misspelt words and share it with peers for	
	feedback.	

- Communication is enhanced as the learner writes clearly and spells words correctly.
- Collaboration is developed as the learner respects the opinion pf peers when discussing ways of correcting commonly misspelt words.

Pertinent and Contemporary Issues (PCIs)

Peace Education is enhanced as the learner writes a story or dialogue on contemporary issues such as peace.

Values

Respect is enhanced as the learner explains to peers the effect of correct spelling.

Link to other subjects:

• The learner applies the principles of spelling to learning other subjects such as Religious Education.

THEME 7.0: NATURAL RESOURCES - FORESTS



Strand	Sub strand	Specific Learning Outcomes	Suggested Learning Experiences	Key Inquiry Question(s)
7.1Listening and Speaking	7.1.2 Listening Comprehension: Listening for Details (2 lessons)	Outcomes By the end of the sub strand, the learner should be able to: a) identify clues that signal details from a listening text, b) take detailed notes on a listening text, c) acknowledge the importance of listening for details.	The learner is guided to: • search online or offline for signposts that introduce <i>details</i> in an oral text, • listen and identify words that introduce different types of details that indicate: - addition <i>such as first, also, moreover;</i> - emphasis such as <i>an important note, especially, particularly;</i> - comparison such as. <i>like, similarly, just as</i> - contrast such as <i>but, however, on the other hand;</i> - illustration such <i>as for example, for instance, such as,</i> - cause-and-effect such as <i>because, therefore, so that,</i>	Question(s) 1. What factors interfere with one's ability to listen well? 2. How can you tell that people are listening attentively?
			• discuss the kinds of details one should look out for from a text. The details could include <i>numbers</i> ,	



	figures, points, facts, examples, people, places, behaviour, and opinions, Iisten and note the clues signalling details from a peer, Iisten to a live or recorded oral presentation on a pertinent and contemporary issue such as natural resources, for example, forests, and take specific details, role-play, in turns, and make oral presentations as the partner takes notes, collaborate with peers to compare the notes, then revise and display for review.
--	--

- Self-efficacy is developed as the learner listens for detail, thus making them confident in note-taking.
- Communication and collaboration are enhanced as the learner role-plays and makes oral presentations on pertinent and contemporary issues forests as natural resources.



• Environmental and social issues are emphasised as the learner listens to texts on natural resources.

Values:

• Patriotism is enhanced as the learners listens to texts on conservation of natural resources.

Link to other subjects:

• The learner relates the skill of listening for details to their learning in Kiswahili.



Strand	Sub strand	Specific Learning	Suggested Learning	Key Inquiry
		Outcomes	Experiences	Question(s)
7.2 Reading		By the end of the sub	The learner is guided to:	1. Why are
	Reading:	strand, the learner should	• list common <i>visuals</i> like road	pictures and
	Visuals	be able to	signs, photographs,	photographs
		a) identify types of	billboards,	important in
	(2 lessons)	information conveyed	• search online and offline for	written texts?
		by visuals for	different types of information	
		comprehension,	visuals convey such as	
		b) interpret visuals for	stories, messages, feelings or	
		information,	emotions, relationships,	
		c) appreciate the	mood,	
		importance of visual	discuss class/school/	
		interpretation skills in	community/ national needs or	
		different texts.	issues that visuals can	
			address,	
			answer comprehension	
			questions on the visuals,	
			apply comprehension	
			strategies such as prediction,	



making connections,
inferences, questioning, and
visualising in interpreting
visuals,
• create stories or songs from
visuals,
discuss visuals of national
importance like the national
flag, the Kenyan currency,
• discuss the importance of
developing visual
interpretation skills for a full
understanding of messages,
use digital devices to create
simple visuals through
photographing, drawing, and
making realia on natural
resources.

- Digital literacy is enhanced as the learner uses digital devices to search for different information conveyed through visuals.
- Citizenship is enhanced as the learner discusses national symbols such as the national flag and currency as examples of visuals.

Environmental conservation is enhanced as the learner creates visuals such as drawings and realia on natural resources.

Values:

• Patriotism is enhanced as the learner acquires information about their country while discussing visuals like the national flag and the Kenyan currency.

Link to other subjects:

• The learner relates the concept of visuals to their learning in other learning areas such as Creative Arts and Sports, Social Studies, Mathematics and Integrated Science.

Strand	Sub strand	Specific Learning	Suggested Learning Experiences	Key Inquiry
7 0	701 D	Outcomes		Question(s)
7.3	7.3.1: Personal	By the end of the sub	The learner is guided to:	1. Why should we
Grammar	and possessive	strand, the learner should	• pick out personal and possessive	avoid
in Use	pronouns.	be able to:	pronouns from print and non-print	unnecessary
		a) distinguish between	texts on natural resources in pairs,	repetition?
		personal and	• use personal pronouns to refer to	
	(2 lessons)	possessive pronouns	people in a class,	
		in sentences,	• construct sentences using personal	
		b) use personal and	pronouns,	
		possessive pronouns	• write a paragraph using possessive	
		in sentences	pronouns,	
		appropriately,		



c) appreciate the value of proper use of pronouns.	 construct sentences using personal pronouns from substitution and completion tables, draw a chart with singular/plural, subjective, and objective personal pronouns and display them for peer review.
--	--

• Communication is enhanced as the learner uses correct personal pronouns to construct sentences.

Pertinent and Contemporary Issues (PCIs)

• Social cohesion is enhanced as the learner uses personal pronouns to refer to people as they construct sentences in the class.

Values:

• Respect is enhanced as the learner displays positive regard for others when using personal pronouns to construct sentences to refer to others in class.

Link to other subjects:

• The learner relates the concept of pronouns to their learning in Kiswahili.



Strand	Sub strand	Specific Learning Outcomes	Suggested Learning Experiences	Key Inquiry Question(s)
7.4 Reading	7.4.1 Characters in class readers. (2 lessons)	By the end of the sub strand, the learner should be able to: a) identify minor characters in a class reader, b) Discuss the relationships between different minor characters in the class reader, c) appreciate the place of minor characters in the class reader.	 The learner is guided to: read and identify minor characters in a class reader, search online and offline for words and phrases used to describe relationships between characters, discuss how the characters relate with each other, collaborate with peers hot seat different minor characters to bring out their relationships, link characters' reactions to the relationships they are in. 	 How can you tell the difference between a main and a minor character in a story? How would you describe the behaviour of your classmates?

- Critical thinking is developed as the learner links the relationships between characters in the class reader.
- Collaboration is enhanced as the learner observes the rules of engagement while engaging in hot seating different minor characters in the class reader to bring out their relationships.

Pertinent and Contemporary Issues (PCIs)

• Citizenship is enhanced as the learner discusses the character traits and relationships of the characters in the class reader.



Values:

• Social justice is developed as the learner discusses the relationships between characters in a class reader.

Link to other subjects:

• The learner relates the concept of relationship of characters in a class reader to their learning of characterisation in Creative Arts and Sports.

Strand	Sub strand	Specific Learning Outcomes	Suggested Learning Experiences	Key Inquiry Question(s)
7.5 Writing	7.5.1 Composition: The Writing Process (2 lessons)	By the end of the sub strand, the learner should be able to: a) outline the steps in the writing process, b) write a narrative composition following the writing process, c) acknowledge the role of writing fluency in communication.	 The learner is guided to: watch a video of learners going through the writing process, read samples of well-written texts and highlight features that make them outstanding, discuss the writing process giving details of what each entails on a mind map, suggest the most suitable topics on issues like natural resources or saving forests for practising the writing process, work with peers to practise the writing process, for example by: 	1. How does one write a good composition?



	 prewriting drafting editing revising publishing, write a narrative composition following the writing process and share using a digital device for peer review, review the effectiveness of the writing process in writing compositions.
--	---

- Digital literacy is developed as the learner watches video on the writing process and shares the compositions using a digital device for peer review.
- Creativity and imagination is developed as the learner designs a mind-map of the ideas to be included in the narrative composition.

Pertinent and Contemporary Issues (PCIs)

• Environmental Conservation **is** enhanced as the learner comes up with mind maps of the details to include in a narrative composition on natural resources.

Values:

Responsibility is enhanced as the learner practises writing on natural resources when they learn how to conserve the environment.



Link to other subjects:

• The learner relates the concept of the writing process to similar concepts in other learning areas such as Integrated Science.



Strand	Sub strand	Specific Learning Outcomes	Suggested Learning Experiences	Key Inquiry Question(s)
8.1 Listening and Speaking	8.1.1Listening Comprehension: Explanatory Narratives (1 lesson)	By the end of the sub strand, the learner should be able to: a) identify the characters from a listening text, b) sequence the events in explanatory narratives, c) explain the moral lessons in an explanatory narrative, d) acknowledge the importance of listening comprehension in communication	 listen to a recording of an explanatory narrative from a digital device and retell the story, search online and offline for information on explanatory narratives, dramatise dialogues in the explanatory narratives, role-play the story telling session, identify the moral lessons and relate them to real life situations, discuss behaviour of the characters in the explanatory narratives, in pairs, create an explanatory narrative-and share it through WhatsApp, social media, among others. 	1.What are the functions of oral narratives?



- Digital literacy is developed as the learner manipulates digital devices and uses them to create stories and share them with others
- Communication and collaboration is developed when the learner recognises the value of others as they dramatise dialogues in explanatory tales.

Pertinent and Contemporary Issues (PCIs):

• Digital citizenship is enhanced as the learner creates an explanatory narrative and shares it through WhatsApp, social media among others.

Values:

• Patriotism is promoted as the learner listens and responds to explanatory narratives and moral lessons and relating them to their real life.

Link to other subjects:

• The learner is able to relate performance of oral narratives to other learning areas such as Creative Arts and Sports.



Strand	Sub strand	Specific Learning Outcomes	Suggested Learning Experiences	Key Inquiry Question(s)
8.2 Reading	8.2.1 Intensive Reading (2 lessons)	By the end of the sub strand, the learner should be able to: a) distinguish main ideas from supporting details from poems, b) use contextual clues to infer the meaning of words and phrases in a text, c) make connections between events in a poem and real life, d) summarise events in a poem, e) answer direct and inferential questions from poems, f) acknowledge the role of reading comprehension in lifelong learning.	 The learner is guided to: search online and offline and discuss, in groups, the meaning of reading for interpretation and evaluation, visualise events, people, and places in poems, predict events in poems, work with peers to utilise digital devices to check the meanings of words, infer meanings of vocabulary based on contextual clues, answer direct and inferential questions in pairs, summarise main issues from poems create word puzzles with learned vocabulary and share them online, 	1. How can you identify the message in a poem?



	• relate the issues in a set poem to realife.	1
--	---	---

- Digital Literacy is enhanced as the learner creates a word puzzle and shares it online using digital devices.
- Critical thinking and problem solving are developed as the learner relates issues highlighted in poems and to real life.

Pertinent and Contemporary Issues (PCIs)

• Peace is enhanced as the learner works in groups to evaluate issues highlighted in poems.

Values:

 Respect is enhanced as the learner respects the opinion of others as they utilise digital devices to check the meanings of words.

Link to other subjects:

• The learner relates the concept of moral lessons learnt to other learning areas such as Social Studies.

Strand	Sub strand	Specific Learning	Suggested Learning Experiences	Key Inquiry
		Outcomes		Question(s)
8.3	8.3.1	By the end of the sub	The learner is guided to:	
Grammar		strand, the learner should	• identify and underline <i>simple prepositions</i>	1. How do we
in Use	Simple	be able to:	(agent, instrument, and direction) in texts,	show the
	Prepositions	a) identify different types		relationship
		of prepositions,	simple prepositions,	between
			 read texts and identity simple prepositions, 	words?



(2 lessons) b) use prepositions in sentences, c) attest to the importance of well-formed sentences in communication.	 complete sentences using a substitution table, match simple prepositions with the word they collocate with, Watch video clips and identify simple propositions, construct sentences using prepositions, create a crossword puzzle featuring simple prepositions and the words or phrases they collocate with, share the puzzles online, on posters, charts, or through WhatsApp.
--	---

- Digital literacy developed as the learner manipulates digital devices and uses them to create word puzzles and share them with others.
- Communication and collaboration are enhanced as learners speak clearly and effectively during dramatization of narratives and discussion of moral lessons.

Pertinent and Contemporary Issues (PCIs)

• Social cohesion is enhanced as learners work in groups cohesively as they give each other feedback.

Values:

Unity is enhanced as learners work together to construct sentences using prepositions.

Link to other subjects:

• The learner relates the concept of prepositions in learning other languages such as Kiswahili.



Strand	Sub strand	Specific Learning Outcomes	Suggested Learning Experiences	Key Inquiry Question(s)
8.4 Reading	8.4.1 Intensive Reading: Poetry (2 lessons)	By the end of the sub strand the learner should be able to: a) identify the human characters in a set of poems, b) use adjectives to describe the traits of human characters in a set of poems, c) appreciate the importance of human characters in poetry.	 The learner is guided to: read a given poem and identify the human characters, search online and offline for adjectives that can be used to describe characters, discuss what each character does or says in each poem, role-play a given poem to bring out the characters' actions, take video clips of the role play and share them as they discuss their performances, paste sticky notes containing character traits identified, work with peers to relate the human characters in the poem with real life lessons. 	1. Why are human characters important in poetry?



- Communication and collaboration are enhanced the learner contributes to group decision-making by participating actively in the discussion on what each character does or says in each poem.
- Learning to learn is developed as the learner builds to on their own learning experiences while associating the human characters in the poem with real life situations.

Pertinent and Contemporary Issues (PCIs)

• Social cohesion is enhanced as the learner role plays a given poem to bring out the characters' actions.

Values:

- Peace is enhanced as the learner works in groups to execute different tasks in the poem.
- Love is nurtured as the learner shows a caring attitude when working with peers to relate human characters to real life.

Link to other subjects:

The learner relate the concepts learnt in poetry to the study of poems in Kiswahili.

Strand	Sub Strand	Specific Learning	Suggested Learning	Key Inquiry
		Outcomes	Experiences	Question(s)
8.5	8.5.1 Composition	By the end of the sub strand	The learner is guided to:	1. Why is it
Writing	Writing:	the learner should be able	 search online and offline for 	important to
	Self-Assessment	to:	information on the aspects of	assess
	(2 lessons)	a) identify steps involved in the assessment of narrative compositions,b) write narrative	self-assessment when writing a narrative composition, • practise assessing own narrative composition,	writing? 2. How can one improve their composition
		compositions and assess	in the composition,	writing skills?



the introduction, body, and conclusion, c) appreciate the importance of assessment in improving narrative composition writing.	 watch a video or listen to a recording on how to peerassess a composition, plan, organise, and write a composition on travel, and share it with peers for review, identify and correct spelling, punctuation, and grammatical errors using a given checklist.
--	---

• Learning to learn is enhanced as the learner watches a video or listens to a recording on how to peer assess a composition.

Pertinent and Contemporary Issues (PCIs):

• Peer education is enhanced as the learner assesses the composition of peers.

Values:

• Integrity is achieved as the learner learns to be honest and truthful while assessing the composition of peers.

Link to other subjects

• The learner relates the skills of assessing own composition to assessing compositions and essays in subjects such as Kiswahili.



	1	HEROINES - KENYA		Т
Strand	Sub strand	Specific Learning	Suggested Learning Experiences	Key Inquiry
		Outcomes		Question(s)
9.1	9.1.1	By the end of the sub	The learner is guided to: listen to	1. Why should
Listening	Pronunciation:	strand, the learner	audio clips and watch video clips with	you pronounce
and	Consonant	should be able to:	the sounds $/t/$, $/d/$, $/l/$, $/r$, $/$, $/v/$ and $/u$:/	words
Speaking	and Vowel	a) articulate correctly	in words	correctly?
	Sounds	the consonant	• articulate the following consonants	2. Why do
	(2 Lessons)	sounds/t/, /d/, /l/, /r/	and vowel sounds:	people find it
		in words articulate	- /t/ as in toll	difficult to
		correctly vowel	- /d/as in doll	pronounce
		sounds /v/ and /u:/ in	- /l/ as in liver	some words?
		words,	- /r/ as in river	3. In what ways
		b) pronounce words	- /υ/ as in pull, bull;	can one
		correctly using	- /uː/ as in pool, boot	improve own
		stress,	 watch an oral presentation and 	pronunciation
		c) distinguish the	pick out words with the target	
		meaning of words	sounds,	
		based on stress,	 practise pronouncing words with 	
		d) acknowledge the	the target consonant and vowel	
		importance of	sounds, in pairs,	
		correct	• •	



	_
pronunciation in oral communication.	 sort words based on the pronunciation of the target,
communication.	consonant, and vowel sounds
	• recite poems or sing songs on
	national heroes with the target
	sounds,
	• say tongue twisters with the target
	consonant and vowel sounds,
	• listen to audio featuring a variety
	of words and classify them in their
	word classes according to the
	stressed syllables,
	• engage in pronunciation drills on
	stress for distinguishing word
	class,
	• underline stressed syllables in
	words
	discuss the importance of correct
	pronunciation and use of stress in
	conveying meaning,
	• reflect on the target consonant and
	vowel sounds and identify those

	they struggle with for further	
	practise.	

- Digital literacy is enhanced as the learner listens to audio clips and watches videos on pronunciation of the vowel and consonant sounds.
- Learning to learn is emphasised as the learner practises the vowel and consonant sounds that they find difficult to pronounce.

Pertinent and Contemporary Issues (PCIs)

• Patriotism and Good Governance are enhanced as the learner sings songs and recites poems on national heroes/heroines with the target vowel and consonant sounds.

Values:

- Patriotism as the learner inculcates the love for own country while reciting poems on nationalism.
- Unity is enhanced as the learner strives to achieve common goals while practising to recite and sing songs on nationalism with peers.

Link to other subjects:

• The learner relates the concept of pronunciation with other language learning areas such as Kiswahili, French, German, Chinese, Arabic and other Indigenous Languages.



Strand	Sub strand	Specific Learning Outcomes	Suggested Learning Experiences	Key Inquiry Question(s)
9.2 Reading Core Compe	9.2.1 Grade- appropriate fiction materials 2 lessons	By the end of the sub strand, the learner should be able to: a) select a variety of fictional texts for extensive reading, b) read fictional texts for information and enjoyment, c) appreciate the importance of fiction in life.	 The learner is guided to: identify fictional material to read by looking at the cover page, blurb, and title, read texts on varied issues such as national heroes and heroines and discuss the elements of fiction in the text, list down words and phrases encountered, re-tell the story in their own words, dramatise a section of the text and record themselves, relate the ideas expressed in fiction to real life, read fiction materials for enjoyment. 	1. Why is it important to read fictional materials? 2. What should you consider when selecting fictional texts for reading?

• Learning to learn as the learner endeavours to complete tasks on time when identifying fictional texts by looking at the cover, blurb for reading.

Pertinent and Contemporary Issues (PCIs):

• Citizenship is enhanced as the learner is exposed to individual and cultural differences through extensive reading of fictional materials.

Values:

• Patriotism is enhanced as the learner reads fictional materials on national heroes and heroines.

Link to other subjects:

• The learner relates the fictional materials to others found in languages such as Kiswahili.

Strand	Sub strand	Specific Learning	Suggested Learning Experiences	Key Inquiry
		Outcomes		Questions
9.3	9.3.1	By the end of the sub	The learner is guided to:	1. How do the words
Grammar	Conjunctions	strand, the learner should be	• search, in pairs, online and offline	and, but and, or
In Use	2 lessons	able to:	for the use of the conjunctions	used in
		a) identify the	and, but and or in texts,	conversation?
		conjunctions and, but	• identify the conjunctions and, but	
		and <i>or</i> in sentences,	and <i>or</i> from different texts,	
		b) use and, but and or in	• construct sentences using the	
		sentences accurately,	conjunctions and, but and or,	
		c) appreciate the	• fill in substitution and completion	
		importance of proper	tables using the conjunctions <i>and</i> ,	
		use of conjunctions in	but and or,	

written and spoken contexts.	 create and share a story or dialogue on heroes in Kenya, using the conjunctions and, but and or, discuss the importance of proper
	use of conjunctions in sentences.

- Self-efficacy is developed as the learner uses conjunctions *and*, *but*, *or* to communicate in different circumstances.
- Learning to learn is achieved as the learner creates and shares songs using conjunctions *and*, *but*, *or* about heroes and heroines in Kenya.

Pertinent and Contemporary Issues (PCIs)

• Patriotism is enhanced as the learner creates stories using the conjunctions and, but, or about local heroes and heroines.

Values:

Peace is enhanced the learner works harmoniously with peers when completing tables with conjunctions *and*, *but*, *or* in groups.

Link to other subjects:

• The learner relates the concept of conjunctions to their learning in Kiswahili.



Strand	Sub Strand	Specific Learning	Suggested Learning Experiences	Key Inquiry
		Outcomes		Question(s)
9.4 Reading	9.4.1 Intensive reading: Class Reader (2 lessons)	By the end of the sub strand the learner should be able to: a) explain the sequence of events in a class reader, b) make short notes on the sequence of events in a class reader, c) appreciate reading works of art for information and enjoyment.	 The learner is guided to: read sections of a class reader and explain the sequence of events, work with peers to dramatise parts of the class reader for clarity, outline the actions of each character studied in the section, discuss, how the characters make the story in the class reader flow, use a sequence chart to show the order of events in the class reader, make short notes on the sequence of events in the class reader, relate the events in the class reader to real life, discuss possible solutions to the problems portrayed in the class reader. 	What marks the climax of a story?

• Collaboration is enhanced as the learner participates actively in dramatising parts of the class reader for conceptualisation.



• Critical thinking and problem-solving are developed as the learner comes up with possible options as solutions to problems the problems portrayed in the class reader.

Pertinent and Contemporary Issues (PCIs)

• Ethical relationships are enhanced as the learner relates issues of relationships in the class reader to real life.


Values:

• Respect is enhanced as the learner respects diverse opinions while working with peers to dramatise parts of the class reader.

Link to other subjects:

• The learner relates performance skills to the concept of performance techniques in Creative Arts and Sports.

Strand	Sub strand	Specific Learning	Suggested Learning Experiences	Key Inquiry
		Outcomes		Question(s)
9.5 Writing	9.5.1 Creative	By the end of the sub	The learner is guided to:	1. Which things
	writing:	strand, the learner should	Search for features of a well-	make a
	Narrative	be able to:	written narrative from print and	narrative
	compositions	a) identify features of	non-print sources. (200-240 words)	composition
		narrative composition	such features include	memorable?
		in creative writing,	- a narrow and clearly defined	
	(1 lesson)	b) create well-written	focus (title)	
		narrative	- a strong introduction	



variety of topics, c) appreciate the importance of writing in day-to-day life.	 dialogue setting description interesting details a logical sequence purposeful and precise word choice varied sentence structure and a strong conclusion, read well-written samples of narrative compositions noting the most outstanding parts, plan a narrative composition in groups, and tell it as a chain story, write a narrative composition on issues like historical and current heroes and share it with peers for discussion and revision, create displays of narrative writing skills learned and publish them in
Core competencies to be developed:	the classroom.

- Creativity and imagination are enhanced as the learner writes narrative composition on historical and current heroes and heroines and shares with peers.
- Self-efficacy is attained as the learner plans a narrative composition and tell a chain story with peers.

Pertinent and Contemporary Issues (PCIs)

• Patriotism is enhanced as the learner becomes aware of their culture while creating narratives on historical and current heroes and heroines.

Values:

• Social justice is achieved as the learner researches and writes stories of heroes and heroines thus enabling them to learn from the experiences of the heroes and heroines.

Link to other subjects:

- The learner relates narrative writing skill to other learning areas such as Kiswahili and Religious Education.
- The learner relates the skill of composing and performance to their learning in Creative Arts and Sports.



THEME 10.0: M	THEME 10.0: MUSIC						
Strand	Sub strand	Specific Learning	Suggested Learning	Key Inquiry			
		Outcomes	Experiences	Question(s)			
10.1 Listening	10.1.1 Oral	By the end of the sub	The learner is guided to:				
and	Presentations:	strand, the learner	 Think, pair, and share on 	1. How can one			
Speaking	Delivering	should be able to:	occasions where speeches are	deliver a			
	Speeches	a) identify occasions	presented,	speech			
		where speeches are	• Search online or offline for	effectively?			
	(2 lessons)	presented,	features of oral presentation				
		b) apply the features of	and make short notes,				
		oral presentations	 work with peers to listen to 				
		for effective,	recorded grade-appropriate				
		communication,	speeches the share their				
		c) appreciate the	opinions on the sppeches,				
		importance of good	• brainstorm the importance of				
		oral presentation	body language in delivering a				
		skills when	speech,				
		delivering a speech.	• collaborate with peers to				
			rehearse a speech and present				
			it to each other,				
			• write short speeches on the				
			importance of music and				
			present it to peers,				



	record the speeches being presented and discuss the	
	presentations.	

- Digital Literacy is enhanced as the learner uses digital devices to record speeches as presented to the class.
- Self-efficacy is enhanced as learner pays attention to details while rehearsing speeches and presenting them to each other in groups.

Pertinent and Contemporary Issues (PCIs

• Social cohesion is enhanced as the learner engages in collaborative learning activities while writing a short speech on the importance of music and presenting it to peers.

Values:

• Respect is enhanced as the learner considers the point of view of peers as they listen to their short speeches on the importance of music.

Link to other subjects:

• The learner relates principles of oral presentation of speeches to other learning areas such as Creative Arts and Sports.



Strand	Sub strand	Specific Learning	Suggested Learning Experiences	Key Inquiry
		Outcomes		Question(s)
10.2 Reading	10.2.1 Study Skills: Note Making (2 lessons)	By the end of the sub strand, the learner should be able to: a) identify the main and supporting points in texts, b) make notes from varieties of written texts, c) relate notemaking to effective reading.	 The learner is guided to: conduct an online and offline search on the format of note- making- (heading, subheading, main points, supporting point, keywords), discuss the importance of note making in reading, read texts on varied issues, including music, and select the key points, pick the keywords from reading texts, fill in the key points in a note making a template, collaborate with peers to draw a mind map to show the relationship between the topic, main idea, and supporting ideas, read print or non-print texts and make notes from them. 	1. What is the importance of notemaking in reading?



- Digital literacy is enhanced as the learner use digital devices to search online for information on note-making.
- Learning to learn is enhanced as the learner organises own learning and makes notes after reading varied texts.

Pertinent and Contemporary Issues (PCIs)

• Career guidance is enhanced as the learner reads and makes notes on types of music thereby exposing them to career in music.

Values:

Unity is enhanced as the learner displays team spirit while working with peers to a draw mind maps.

Link to other subjects:

The learner develops the skill of note making which is relevant in the study of all subjects including Pre-Technical Studies.

Strand	Sub strand	Specific Learning Outcomes	Suggested Learning Experiences	Key Inquiry Question(s)
10.3 Grammar in Use	10.3.1 Determiners (2 lessons)	By the end of the sub strand, the learner should be able to: a) identify articles and possessives in texts, b) use articles and possessives in sentences, c) acknowledge the importance of articles	 The learner is guided to: identify articles and possessives from a text, underline articles a, an, the and possessives my, our, your, his, her, their used in print and non-print texts, read out examples of possessives from flashcards, 	1. How do we indicate that something belongs to somebody?



and possessives for effective communication.	 correct errors in sentences that contain articles, work with peers to engage in language games using articles, practise matching articles with nouns, construct sentences using possessives compose a song on children's rights using relevant articles and possessives and video record the performances.
--	--

- Self-efficacy is developed as the learner pays attention to detail and corrects errors in sentences.
- Communication and collaboration are enhanced as the learner practices using articles and possessives to communicate clearly and effectively.

Pertinent and Contemporary Issues (PCIs)

• Child rights is enhanced as the learner composes a song on the rights of children using articles and possessives.

Values:

• Respect is achieved as the learner acknowledges diverse opinions as they work with peers to engage in language games using articles.

Link to other subjects:



• The learner relates the concepts of articles and possessive's in learning other languages such as Kiswahili.



Strand	Sub strand	Specific Learning	Suggested Learning	Key Inquiry
		Outcomes	Experiences	Question(s)
10.4 Reading	10.4.1 Characters and their traits (2 lessons)	By the end of the sub strand, the learner should be able to: (a) identify characters in monster narratives, (b) explain traits of characters in given monster narratives, (c) relate monster narratives to real life situations, (d) appreciate the importance of monster narratives in life.	 The learner is guided to: describe a monster/ ogre, search online and offline for features of monster narratives, narrate monster narratives from their immediate environment to their peers, discuss what monsters/ogres represent, discuss how monster narratives relate to real life, explain health education lessons they learn from monster narratives, dramatise a monster narrative and record the performance, 	 What is the relevance of oral narratives in modern society? What should one consider when collecting narratives among people of varied socio-cultural backgrounds?



	 discuss the traits of the characters involved in a monster narrative in pairs, brainstorm the reading strategies suitable for sharing experiences with community members, interact actively with 	
	resource persons to pick out the relevant reading strategies, seek support from resources persons on how to relate monster narratives to real life, collect, analyse and compile them into an anthology of narratives from the community,	
	conduct a reader's theatre,	

- Critical thinking and problem solving are enhanced as the learner discusses the lessons learned and the relevance of monster narratives in real life.
- Learning to learn is enhanced as the learner seeks support from resource persons on how to relate monsters to real life.

Pertinent and Contemporary Issues (PCIs)

• Social awareness is enhanced when the learner relates monsters to real life.

Values:

 Patriotism is enhanced since the learner becomes conscious of their moral duties upon relating monster narratives to real life.

Link to other subjects:

• The learner relates the concept of characters and their traits to their learning of literary texts in Kiswahili.

Strand	Sub strand	Specific Learning Outcomes	Suggested Learning Experiences	Key Inquiry
				Question(s)
10.5 Writing	10.5.1 Functional Writing:	By the end of the sub strand, the learner should be able to:	The earner is guided to: search online and offline for samples of packing and shopping lists,	1. What should one consider when grouping items in a packing list?



Packing and Shopping lists (2 lessons)	a) identify ways of grouping items in packing and shopping lists,b) write a packing list for a specified event,	 discuss the parts of a shopping list, create and fill a packing list template, and share with peers, discuss different ways of 	2. Why should a shopping list be prepared?3. What is the importance of a
	 c) prepare a shopping list for use in a given context, d) recognise the importance of preparing a shopping and packing list in their everyday lives. 	grouping items in packing and shopping lists, give in pairs the prices of different items in the shopping list to match a given budget.	packing list?

- Critical thinking is enhanced as learners categorise the various items included in a shopping and packing list in order of importance.
- Learning to learn is enhanced as prepare and shares a packing list with peers.

Pertinent and Contemporary Issues (PCIs)

• Financial literacy is enhanced as the learner prepares a realistic budget for the shopping list and categorises items.

Values:

- Integrity as learners come up with shopping lists that adhere to given budgets
- Social responsibility mastery of writing of shopping and packing list would ensure public projects are completed within stated budgets.

Link to other subjects:

Preparing a shopping list involves budgeting which is a concept learnt in Pre-Technical Studies.



THEME 11.0: PROFESSIONS					
Strand	Sub strand	Specific Learning Outcomes	Suggested Learning Experiences	Key Inquiry Question(s)	
11.1 Listening and Speaking	11.1.1 Interviews (1 lesson)	By the end of the sub strand, the learner should be able to: a) identify reasons for sitting an interview, b) articulate points clearly and confidently during an oral interview, c) respond confidently to questions during an interview, d) Seek clarification during an oral presentation, e) appreciate the importance of interviews in getting school placement and scholarships.	 The learner is guided to: listen to and review an audio clip on school placement and scholarship interviews, discuss reasons for sitting for a placement and scholarship interview, search online and watch video clips on school placement and scholarship interview role-play the school placement and scholarship interview, record and share them via mobile phones and other social media channels conduct mock interviews in pairs or small groups, 	1. Why are interviews important?	



	 collaborate with peers to record the interviews on digital devices share the videos with friends and peers on social media platforms, blogs among others.
--	--

- Communication and collaboration are enhanced as the learner contributes to group decision making while discussing in groups reasons for sitting for a placement and scholarship interview.
- Digital Literacy is enhanced as the learner uses digital devise to search online and watch video clips on school placement and scholarship interviews.

Pertinent and Contemporary Issues (PCIs)

Peace Education is developed as the learner works in harmony with peers to conduct mock interviews and role play.

Values:

- Responsibility is achieved as the learner role- plays school placement and scholarship interview with peers.
- Respect **is** enhanced as the learner collaborate with peers to record interviews on digital devices and shares with peers.

Link to other subjects:

• The learner relates the concept of interviews to the learning of conversational skills in Kiswahili.

StrandSubstrandSpecific Learning OutcomesSuggested Learning ExperiencesKey Inquiry Question(s)
--



11.2 Reading	11.2.1 Extensive	By the end of the sub strand, the learner should be able to:	The learner is guided to: • search for digital and print non-	1. Why should we read non-fiction
	Reading: Non-Fiction materials (2 Lessons)	 a) identify print or electronic nonfiction materials that are interesting to read, b) read a variety of gradeappropriate non-fiction materials independently for lifelong learning, c) recommend to peers suitable non-fiction materials to read for information, d) acknowledge the importance of reading for enjoyment and general understanding. 	fiction materials, read a variety of non-fiction materials, infer the meaning of the words and phrases used in non-fiction materials, skim through the non-fiction material for the main idea,	materials?

- Self-efficacy is strengthened as the learner reads a variety of non-fiction materials to inculcate a reading culture.
- Learning to learn is instilled as the learner searches for digital and print non-fiction materials using electronic gadgets.

Pertinent and Contemporary Issues (PCIs)

• Life skills, especially self-awareness, is developed as the learner makes own choice of non-fiction materials to interact with.



Values:

 Responsibility is honed as the learner makes informed choices by recommending to peers suitable non-fiction materials to read.

Link to other subjects:

• The learner relates extensive reading as a skill required for research and across all learning areas.

Strand	Sub strand	Specific Learning Outcomes	Suggested Learning Experiences	Key Inquiry Question(s)
11.3 Grammar in Use	11.3.1 Formation of Adjectives (2 Lessons)	By the end of the sub strand, the learner should be able to: a) recognise adjectives from a text, b) construct simple sentences using the adjectives formed, c) appreciate the value of proper use of adjectives.	 The learner is guided to: search for online tutorials on adjectives and examples of adjectives formed from nouns and verbs, listen to a poem or passage from the teacher and pick out adjectives formed from nouns and verbs, read a given passage and identify adjectives formed from nouns and verbs, form adjectives using nouns and verbs work with peers to construct simple sentences using the adjectives formed, engage in language games such as scrabble, puzzle code words, and guessing games. 	1. How are adjectives formed? 2. Why should we use adjectives correctly?

Core competencies to be developed:



- Communication and collaboration are developed as the learner works collegially with peers to identify adjectives formed from nouns and verbs.
- Digital literacy is enhanced as the learner interacts with technology while searching and watching online tutorials on adjectives.

Pertinent and Contemporary Issues (PCIs)

 Self-esteem is enhanced as the learner engages in language and guessing games using adjectives formed from nouns and verbs.

Values:

• Love is instilled as the learner portrays a caring attitude when engaging in language games such as scrabble, puzzle code words, and guessing games.

Link to other subjects:

• The learner relates the concept of adjectives to their learning in Kiswahili.

Strand	Sub strand	Specific Learning Outcomes	Suggested Learning Experiences	Key Inquiry Question(s)
11.4 Reading	114.1 Intensive reading: Dilemma Narratives	By the end of the sub strand, the learner should be able to: a) describe the characters in a given dilemma narrative, b) recognise a closing formula as a feature of dilemma narratives,	 The learner is guided to: read the dilemma narrative in a given text and describe the characters, identify a closing formula as a feature of dilemma narratives, discuss what makes dilemma narratives interesting, 	 What are the qualities of a good narrator? How can narratives contribute to decision making?



	c) relate the lessons learnt in	dramatise parts of the dilemma
(2 lessons)	the dilemma narrative to	narrative,
	real life experiences,	• draw a chart showing the
	d) appreciate the lessons	sequence of events in dilemma
	learnt from the dilemma	narrative,
	narrative for literary	search online and watch an
	appreciation.	adaptation of a dilemma
		narrative,
		relate the lessons learnt from the
		dilemma narrative to real life
		experiences.

• Creativity and imagination is engrained as the learner draws charts to show the sequence of events in a dilemma story.

Pertinent and Contemporary Issues (PCIs)

• Life skills is enhanced as the learner relates what is learnt in dilemma stories to real life.

Values

• Respect is enhanced as the learner displays patience when working with peers to dramatise parts of a dilemma story.

Link to other subjects:

• The learner relates the concept of performance to other learning areas such as Kiswahili and Creative Arts and Sports.

Strand	Sub strand	Specific Learning	Suggested Learning	Key Inquiry
		Outcomes	Experiences	Question(s)



11.5	11.5.1	By the end of the	The learner is guided to:	1. Why is it
Writing	Spelling	sub strand, the	• read a text with <i>antonyms</i> ,	important
	antonyms,	learner should be	synonyms, and numbers in	to tell the
	synonyms,	able to:	words from print and non-	synonyms
	and numbers	 recognise 	print sources,	and
		antonyms,	• identify the <i>antonyms</i> ,	antonyms
	(2 Lessons)	synonyms, and	synonyms, and numbers in	of words?
		numbers in	words from a selected text,	2. Why is it
		words from a	• listen to a dictation of a text	important
		selected text,	with antonyms and	to write
		• use antonyms,	synonmys, and write them	numbers in
		synonyms, and	down,	words?
		numbers in	 collaborate with peers to 	
		words correctly	search for antonyms and	
		in writing,	synonyms from books,	
		• appreciate the	newspapers and the internet,	
		usage of	and compile a list,	
		antonyms,	• write a list of antonyms and	
		synonyms, and	synonyms and, with peers,	
		numbers in	exchange for assessment.	
		words in		
		effective		
		writing.		

- Digital literacy is developed as the learner searches for more antonyms and synonyms from the internet to boost their ability to use digital devices.
- Collaboration is enhanced as the learner generates a list of antonyms and synonyms in collaboration with peers.

Pertinent and Contemporary Issues (PCIs)

• Effective communication is improved as the learner uses antonyms, synonyms, and figures in words correctly in writing.


Values:

• Unity is cultivated as the learner collaborates with peers to search for more examples of antonyms and synonyms.

Link to other subjects

• The learner relates the concepts of antoyms, synonyms and writing of numbers to other learning areas such as Kiswahili, Mathematics and Integrated Science.

THEME 12.0	THEME 12.0: TRADITIONAL FASHION					
Strand	Sub strand	Specific Learning	Suggested Learning	Key Inquiry Question(s)		
		Outcomes	Experiences			
12.1	12.1.1	By the end of the sub strand,	The learner is guided to:			
Listening	Listening:	the learner should be able to:	• search online and offline for	1. Why is it important to		
and	Views/	a) list ways of expressing	the different ways of	express one's		
Speaking	Opinions	views/opinions in	expressing views/opinions,	opinion?		
		different contexts,	• listen to an oral narrative			
	(2 Lessons)		and identify the different			



c)	that indicate own views/opinions in a given text,	ways used to express opinions/views, • role play the different characters in the narrative and bring out different ways of expressing opinions/views, • explain their feelings towards issues raised in the trickster narrative, • write on a chart the words they have used to describe their feelings.	
----	---	---	--

- Learning to learn is enhanced as learner searches online and offline for the different ways of expressing views and opinions.
- Digital literacy is enhanced as the learner interacts using technology when searching online and listening to an oral narrative from digital gadgets.

Pertinent and Contemporary Issues (PCIs)

• Effective communication is enriched as learner expresses their views/opinions on different subjects.

Values:

- Respect is enhanced as the learner appreciates diverse opinions as they conduct the role play.
- Unity is achieved as the learner displays team spirit as they role play different ways of expressing opinion and views.



Link to other subjects:

The concept of expressing opinions and views is a lifelong skill which is applicable in subjects such as Creative Arts and Sports and Social Studies.



Strand	Sub strand	Specific Learning	Suggested Learning	Key Inquiry
		Outcomes	Experiences	Question (s)
12.2	12.2.1 Intensive	By the end of the sub strand,	The learner is guided to:	
Reading	Reading-	the learner should be able to:	 download and share texts 	1. How can we tell
_	Comprehension	a) Identify the main ideas in	with mental images from the	the meaning of
		a text,	texts and draw conclusions,	words and
		b) use contextual clues to	• read a passage individually,	phrases in a text?
	(2 Lessons)	infer the meaning of	and identify keywords in the	
		words in a text,	passage,	
		c) describe characters, ideas,	• infer the meaning of words	
		or events in a text,	using contextual clues,	
		d) summarise information	 choose descriptive parts of 	
		from a short text,	the passage on traditional	
		e) appreciate the importance	fashion and share the vivid	
		of reading comprehension	images created in their mind,	
		in lifelong learning.	 role-play the characters and 	
			events in the text,	
			 use contextual clues to 	
			decipher the meaning of	
			words,	
			 answer questions based on 	
			the passage	



• give an appropriate title to	a
story or passage.	

- Critical thinking is enhanced as the learner solves simple problems as they answer questions based on the passage and give an appropriate title to the passage.
- Imagination is developed as the learner role plays the characters and events in the text.

Pertinent and Contemporary Issues (PCIs)

• Analytical thinking is enhanced when the learner infers the meaning of words using contextual clues.

Values:

• Unity is developed when the learner displays team spirit while collaborating with peers to role play characters and events in a text.

Link to other subjects:

• The learner relates the skills of making inferences and visualising when reading texts in Kiswahili.



Strand	Sub strand	Specific Learning Outcomes	Suggested Learning Experiences	Key Inquiry Question (s)
12.3 Grammar	12.3.1 Phrasal Verbs	By the end of the sub strand, the learner should	The learner is guided to: read a text and identify the phrasal	1. Why should we
in Use	(2 Lesson)	 be able to: a) identify phrasal verbs formed from put, come and give in a given text, b) use given phrasal verbs correctly in sentence 	 verbs formed from put, come and give search online and use charts to write the meanings of the phrasal verbs they have identified, fill in blanks in a text using the 	use phrasal verbs correctly?
		construction, c) acknowledge the role of phrasal verbs in communication.	 most appropriate phrasal verb search on the internet for more examples of phrasal verbs construct sentences using the phrasal verbs. 	

- Communication is enhanced as the learner uses phrasal verbs correctly, thereby developing the skills of speaking and writing correctly.
- Digital literacy is developed when the learner searches online for phrasal verbs, using digital devices.

Pertinent and Contemporary Issues (PCIs)

• Effective communication is improved when learners refine their ability to communicate by using phrasal verbs correctly.



Values:

• Responsibility is developed as the learner diligently searches on the internet for more phrasal verbs.

Link to other subjects:

• The learner links the concept of phrasal verbs in learning similar concepts in Kiswahili.



Strand	Sub strand	Specific Learning	Suggested Learning Experiences	Key Inquiry
		Outcomes		Question (s)
12.5	12.5.1 The	By the end of the sub	The learner is guided to:	
Writing	writing	strand, the learner	• search online and offline for an example	1. What should
	Process:	should be able to:	of a dialogue,	we consider
	Dialogues	a) outline the format	 dramatise the identified dialogue, 	before writing a
		of a dialogue,	• discuss the format of the dialogue they	dialogue?
		b) apply the writing	have identified,	
		process in writing a	• fill in missing words in a set dialogue	
	(2 Lessons)	dialogue,	on traditional fashion, individually,	
		c) acknowledge the	 discuss the correctness of the words 	
		importance of the	they have used,	
		writing process in	 create a rough draft of a short dialogue 	
		acquiring good	using the format they have identified	
		writing skills.	individually,	
			 edit each other's dialogue to check for 	
			repetition, clarity, grammar, spelling	
			and punctuation errors, in pairs,	
			revise the dialogue individually,	
			 publish the final product for 	
			assessment, share the samples of well	
			written dialogues with others in class.	



Collaboration is enhanced when the learner observes the rules of engagement as they discuss the format of the dialogue identified in groups

Pertinent and Contemporary Issues (PCIs)

• Effective communication is enhanced as learners communicate effectively through writing.

Values:

- Responsibilty is enhanced when the learner takes up the task of editing and assessing their peers' dialogues.
- Unity is achieved as learners work together to generate ideas for writing tasks.

Link to other subjects:

• The learner relates the the skill of writing dialogues to similar writing in Kiswhili.

THEME 13.0: LAND TRAVEL					
Strand	Sub Strand	Specific Learning	Suggested Learning Experiences	Key Inquiry	
		Outcomes		Question(s)	
13.1Listening	13.1.1 Listening	By the end of the sub	The learner is guided to:	1. How can we	
Speaking	Comprehension:	strand, the learner should	 listen to songs on local and 	tell the main	
	Extensive	be able to:	international land travel from	message in a	
	Listening	a) identify the key issues	audio recordings,	song?	
	(2 lessons)	raised in songs,	-		
		addressing land travel,			



b)	listen attentively to
	songs on land travel,
۵)	usa via sahulami

- c) use vocabulary identified from songs on land travel correctly,
- d) Acknowledge the importance of extensive listening in communication.
- respond to comprehension questions on key issues raised in the song,
- pick out key issues raised from a song sung by the teacher or resource person on land travel,
- share ideas on the key issues addressed in the songs they have listened to using wall charts,
- identify vocabulary used in songs on land travel and infer their meaning from context,
- construct sentences orally using the vocabulary learnt,
- sing choral songs on land travel.

• Digital Literacy is enhanced when learner manipulates digital tools as they listen to songs based on local and international land travel from audio recordings and respond to them.

Pertinent and Contemporary Issues (PCIs)

• Effective communication is strengthened as the learner listens to songs on local and international land travel from audio and video sources.



Values:

• Patriotism as the learner becomes conscious of their social and moral duties while picking out key issues raised from a song on land travel

Links to other subjects:

• The skills of listening attentively and vocabulary use are relevant in the learning of other subjects such as Integrated Science and Mathematics.



Sub Strand	Specific Learning	Suggested Learning	Key Inquiry
	Outcomes	Experiences	Question(s)
13.2.1 Intensive	By the end of the sub strand,	The learner is guided to:	1. What is the
Reading:	the learner should be able	read selected grade-	importance of
Comprehension	to:	appropriate passages on	reading a
Strategies	a) identify key ideas from	issues related to land travel,	passage?
	a passage,	such as safety and security	2. What makes
(2 lessons)	b) summarise key ideas		people write
	from a passage,	sources,	passages?
	c) create mental images	discuss opinions formed	
	from the events in a	<u> </u>	
	passage,		
	d) deduce the meaning of	1	
	words from context,		
	e) respond to factual and		
		1	
	_		
		_	
	f) acknowledge the	_	
	importance of	1	
	±	<u> </u>	
	13.2.1 Intensive Reading: Comprehension Strategies	Outcomes 13.2.1 Intensive Reading: Comprehension Strategies (2 lessons) b) summarise key ideas from a passage, c) create mental images from the events in a passage, d) deduce the meaning of words from context, e) respond to factual and inferential questions correctly from the passage f) acknowledge the	The learner is guided to: The learner is guide to: The learner is guided



	•	summarise key ideas presented in the passages by paraphrasing, work jointly with peers to retell sections of the	
		passage.	

Core competencies developed:

- Critical thinking is cultivated when the learner demonstartes that they can follow simple instructions to complete tasks.
- Problem solving is cultivated as the learner finds required information when discussing opinions formed about the characters or ideas presented in the passage.

Pertinent and Contemporary Issues (PCIs)

• Safety and security is reinforced as the learner reads and responds to texts on safe and secure land travel.

Values:

• Love is cultivated as the learner portrays a caring attitude when working jointly with peers to retell sections of the passage.

Link to other subjects:

• The learner relates issues on safety to their learning in Creative Arts and Sports.



Strand	Sub Strand	Specific Learning Outcomes	Suggested Learning Experiences	Key Inquiry Question(s)
13.3 Grammar in Use	13.3.1 Sentences: Simple Sentences (2 lessons)	By the end of the sub strand, the learner should be able to: a) identify simple sentences from varied texts, b) construct simple sentences on a variety of issues, c) advocate the importance of using a variety of sentences in communication.	 The learner is guided to: listen keenly to a poem or a story on land travel and write down all the simple sentences that feature in the texts, collaborate with peers to read a print or non-print text on land travel and identify the simple sentences, tell a chain story featuring simple sentences, complete a substitution table featuring simple sentences, complete a mind map to practise the construction of simple sentences, write a short dialogue using simple sentences and share it with peers online and off line. 	 What is the role of sentences in a text? What constitutes a simple sentence? How do you determine what to include in a sentence?



• Communication and collaboration are improved as the learner speaks clearly and effectively by making points in a logical order.

Pertinent and Contemporary Issues (PCIs)

Self-esteem is nurtured as the learner ably writes a short dialogue using simple sentences and shares it with peers online and off line.

Values:

• Responsibility is enhanced as the learner takes up the task of writing a short dialogue using simple sentences.

Link to other subjects:

• The learner relates the concept of land travel to what is also taught in Social Studies.

Strand	Sub strand	Specific Learning	Suggested Learning Experiences	Key Inquiry
		Outcomes		Question(s)
13.4	13.4.1 Oral	By the end of the sub	The learner is guided to:	1. Why do we sing?
Reading	Literature:	strand, the learner should	• listen to praise songs from audio-	2. What are the
	Praise Songs	be able to:	visual sources or from a resource	qualities of a
		a) identify the purpose and	person,	good singer?
	(2 lessons)	occasions for which	identify and discuss the purpose	
		praise songs are	of the praise songs they have	
		performed,	listened to,	
		b) discuss the relationship	• share ideas on the relationship	
		between the singer and	between the singer and the person	
		the person being praised	been praised in the praise songs	
		in praise songs,	they have listened to,	



Page | 126

Not for Sale

	c)	perform praise songs
		sung in their immediate
		environment
	d)	collaborate with peers in

- d) collaborate with peers in performing the praise songs,
- e) appreciate the purpose of praise songs in communication.

- identify a praise song sang in their immediate environment,
- collaborate to present praise songs to the class and share experiences,
- discuss the character traits of the singer(s) as brought out in the praise song(s).

- Self-efficacy is strengthened as the learner shares ideas on the relationship between the singer and the person being praised in a praise song.
- Creativity and imagination are enhanced as the learner gains new perspectives on how to do things as they collaborate to present praise songs to the class and share experiences.

Pertinent and Contemporary Issues (PCIs)

• Life skills – The skill of living with others is inculcated as the learner identifies and performs praise songs.

Values:

• Respect is enhanced as the learner values human dignity while collaborating with peers to perform praise songs.

Link to other subjects:

• The learner relates performance skills to other learning areas such as Creative Arts and Sports.



Strand	Sub strand	Specific Learning	Suggested Learning Experiences	Key Inquiry Question(s)
		Outcomes		
13.5	13.5.1 Creative	By the end of the sub	The learner is guided to:	1. What makes a story
Writing	Writing:	strand, the learner	• brainstorm on the reason	memorable?
	Narrative	should be able to:	creative writers use idiomatic	2. What is the importance
	Composition	a) explain the	expressions in writing,	of using idioms in
		meaning of	• explain situations that call for	communication?
	(2 lessons)	specified idioms in	the use of the following	
		context,	idiomatic expressions:	
		b) create well-written	o biting off more than you	
		narrative	can chew	
		compositions using	o own up to something	
		the specified	o having a lot on your	
		idioms,	plate	
		c) appreciate the role	o call it a day	
		of idioms in	o piece of cake	
		creative writing.	o hold your tongue	
			• confirm the meaning of the	
			idiomatic expressions from	
			print and online dictionaries,	



 practise using the idiomatic expressions in sentences, plan a narrative composition in groups, incorporating the specified idiomatic expression on the theme of land travel, write a narrative composition
individually
Peer review each other's work and revise as per the
suggestions given.

- Problem Solving is boosted when the learner explains situations that calls for the use of idioms.
- Creativity and imagination are developed as the learner undertakes tasks that encourage artistic expression of ideas while composing narratives using idiomatic expressions.

Pertinent and Contemporary Issues (PCIs)

• Effective communication is enriched as the learner plans to write narrative composition in groups.

Values:

• Integrity is enhanced as the learner displays honesty when reviewing peers' compositions.

Link to other subjects:

• The leaner relates the narrative writing skill to their learning of creative writing in Kiswahili.



THEME 14	THEME 14.0: SPORTS - OUTDOOR GAMES						
Strand	Sub Strand	Specific Learning Outcomes	Suggested Learning Experiences	Key Inquiry Question(s)			
14.1	14.1.1 Consonant	By the end of the sub	The learner is guided to:				
Listening	Sounds and Intonation (2 lessons)	strand, the learner should be able to: a) identify words with the sounds /v/, /f/, /n/ and /ŋ/ from a text, b) pronounce words with the sounds /v/, /f/, /n/ and /ŋ/ in sentences,	 search from print and non-print sources for tongue twisters with some of the target sounds and say them for enjoyment, watch a video or listen to a recording or conversation on outdoor games and group the words in a table according to the 	1. How can one learn to correctly pronounce words?			



Page | 130

 appropriate intonation in dialogues, write, dramatise and record a dialogue using words with the 	fo qu cc d) ap in pr in	se correct intonation or yes/no and wh- uestions in varied ontexts, ppreciate the mportance of correct ronunciation and ntonation in a onversation.	dialogues, write, dramatise and record a	
---	---	---	--	--

target sounds as well as Yes/ No and WH- questions and share	
with peers for review.	

- Digital literacy is enhanced as the learner uses digital tools to record themselves and shares dramatised dialogues.
- Self-efficacy is developed as the learner documents their successes when writing and dramatising the conversations.

Pertinent and Contemporary Issues (PCIs)

• Health Education is developed as the learner listens to dramatised conversations on outdoor games leading to body fitness.

Values:

• Respect is achieved as the learner works with peers to practise the pronunciation of words and record themselves.

Link to other subjects:

• The learner relates the concept of pronunciation and intonation to learning pronunciation of sounds in Kiswahili.



Strand	Sub Strand	Specific Learning Outcomes	Suggested Learning Experiences	Key Inquiry Question(s)
14.2 Reading	14.2.1 Study Skills: Summarising (2 Lessons)	By the end of the sub strand, the learner should be able to: a) identify the main ideas in texts b) write a summary of ideas from varied texts c) appreciate the importance of summarising information in a given context.	 The learner is guided to: brainstorm on the steps to follow when writing a summary of a text, read a print or non-print text on varied issues, including outdoor games, and underline the main ideas, make notes from the underlined sentences and use them to make a rough draft, use the rough draft to make a fair copy, share the summaries through charts for peer review, collaborate with peers to check and make corrections on the written summarised pieces, discuss the purpose of making summaries. 	 Why is it important to summarise information? What factors should one consider when summarising an event?

• Learning to learn developed as the learner summarises excerpts and makes presentations for peer review.



Pertinent and Contemporary Issues (PCIs)

• Life skills as the learner decides on the content to pick or leave out in writing summary.

Values:

• Responsibility is enhanced as learner undertakes the task of making notes from the underlined sentences and using them to make a rough draft as guided.

Link to other subjects:

• The learner relates the skill of summary writing to other learning areas where summarising information is practised such Kiswahili.

Strand	Sub Strand	Specific Learning	Suggested Learning Experiences	Key Inquiry
		Outcomes		Question(s)



14.3 Grammar	14.3.1	By the end of the sub strand,	The learner is guided to:	
in Use	Subject-	the learner should be able to:	 read texts on varied topics such 	1. How do we
	Verb	a) identify the subject and	as outdoor games and identify the	construct
	Agreement	the verb in sentences	subject and verbs in the	sentences?
		b) construct sentences	sentences,	
	(2 Lessons)	ensuring subject-verb	brainstorm and make short notes	
		agreement	on the relationship between a	
		c) affirm the importance of	subject and a verb in a sentence	
		subject-verb agreement	in terms of number and person,	
		in sentences.	• read sentences and label subject-	
			verb agreement in them,	
			make sentences based on outdoor	
			sports in which the rule of	
			subject-verb agreement has been	
			applied,	
			• share the sentences in charts for	
			peer review.	

• Collaboration is enhanced by the learner recognising the value of others ideas when sharing sentences on charts for peer review.

Pertinent and Contemporary Issues (PCIs)

• Value for sports is enhanced as the learner reads texts on varied topics such outdoor games.



Values:

• Love is enhanced as the learner shows a caring attitude while peer reviewing peers' sentences.

Link to other subjects:

• The learner relates the concept of subject-verb agreement when editing their written work in subjects such as Integrated Science and Pre-Technical Studies.

Strand	Sub Strand	Specific Learning Outcomes	Suggested Learning Experiences	Key Inquiry Question(s)
14.4 Reading	14.4.1 Features of style (2 Lessons)	By the end of the sub strand, the learner should be able to: a) identify instances of dialogue, similes, and metaphors in the text, b) use the styles of dialogue, similes, and metaphors in guided context, c) appreciate the importance of style in a work of art.	 The learner is guided to: search online and offline for examples of dialogue, similes, and metaphors in stories and them with the rest of the class, read the class reader and identify with illustrations instances of dialogue, similes, and metaphors in the text, and display their work on the class notice boards, role-play selected dialogues from the class reader and record themselves for video sharing and review, 	Why do we use stylistic devices in writing?



	•	make sentences using the similes and metaphors identified from the text, discuss instances in real life where	
		dialogues, similes, and metaphors	
		can be used.	

- Self-efficacy is developed as the learner holds a discussion on instances in real life where dialogues, similes, and metaphors can be used, thereby enhancing their literary skills.
- Learning to learn is achieved as the learner interacts with technology when recording and sharing videos of selected dialogues from the class reader.

Pertinent and Contemporary Issues (PCIs)

• Critical thinking is achieved as the learner relates use of the features of styles in real life.

Values:

• Respect is enhanced as the learner appreciates others when role-playing selected dialogues.

Link to other subjects:

• The learner relates features of style in the study of class readers to the learning of readers in Kiswahili.

Strand	Sub Strand	Specific Learning	Suggested Learning Experiences	Key Inquiry
		Outcomes		Questions



14.5 Writing	14.5.1	By the end of the sub	The learner is guided to:	
	Descriptive	strand, the learner should	• collaborate with peers to view	1. What do you
	Writing	be able to:	videos or pictures of people,	consider when
	Writing (200 – 240 words) (2 Lessons)	be able to: a) identify features of a person, a thing, or a place that can be described b) write a descriptive composition on a given subject c) underscore the importance of creative writing in communication.	videos or pictures of people, things or places and list the features of each that can be described in an essay, • search online and offline for words and expressions that can be used to describe different features like weather emotions, events, and characters, • explain the difference between descriptive writing and other forms of writing, • read samples of descriptive	consider when describing something?
			 read samples of descriptive essays and classify the features that are described and the expressions used in a graphic form for sharing, create a descriptive composition of between 200 to 240 words on an interesting topic like outdoor 	

sports and display it in a gallery
for peer review and revision.

- Communication is developed as the learner writes descriptive composition clearly and correctly.
- Collaboration is promoted as the learner actively engages in peer review of other's work.

Pertinent and Contemporary Issues (PCIs)

• Creative thinking is enhanced as the learner composes descriptive texts.

Values:

• Unity is enhanced as learners engage each other to view videos or pictures of people, things, or places.

Link to other subjects:

• The learner relates the concept of descriptive writing in their writing of similar compositions in Kiswahili.

THEME 15.0:	THEME 15.0: TOURIST ATTRACTION SITES - KENYA					
Strand	Sub Strand	Specific Learning Outcomes	Suggested Learning Experiences	Key Inquiry Question(s)		
15.1 Listening and Speaking	15.1.1 Events within the Classroom	By the end of the sub strand, the learner should be able to: a) outline the organisation of an oral report of	The learner is guided to: • brainstorm the content and organisation of an oral report e.g. introduction, body, and conclusion,	How can you make an oral report		



	events within the	• search online and offline in pairs,	presentation
(2 lessons)	classroom	the steps for conducting an oral	interesting?
	b) present an oral report	report e.g. research, compile	
	on events that occur	(write), rehearse, and report	
	within the classroom	(present/deliver),	
	c) enjoy delivering and	 role-play methods of delivering 	
	listening to oral reports	oral reports such as clear	
	in various contexts.	pronunciation, voice projection,	
		tonal variation, use of non-verbal	
		cues, and use of visuals,	
		• use flashcards to prepare speaking	
		notes for the reports,	
		simulate an oral report	
		preparation and delivery	
		procedure and video or audio	
		record themselves,	
		watch or listen to the recorded	
		reports and evaluate them in	
		terms of strengths and	
		weaknesses,	
		• collaborate with peers to prepare	
		and present actual oral reports,	

	write the reports on charts and share them with peers for evaluation,	
--	---	--

- Digital Literacy is developed as the learner searches online for skis on preparing and presenting reports.
- Critical thinking and problem solving is enhanced as the learner evaluates the strengths and weaknesses of their peers' oral reports.

Pertinent and Contemporary Issues (PCIs)

• Effective communication is enhanced as learners use verbal and non-verbal reporting skills.

Values:

• Love is enhanced as the learner portrays a caring attitude while evaluating the reports of peers.

Link to other subjects:

• The learner relates the skill of oral report preparation and presentation to report presentation in Kiswahili.



Strand	Sub Strand	Specific Learning Outcomes	Suggested Learning Experiences	Key Inquiry Questions
15.2 Reading	15.2.1 Reading Fluency (2 lessons)	By the end of the sub strand, the learner should be able to: a) recognise the use of fluency strategies in the reading process b) apply fluency strategies while reading c) hail the role of reading fluency in communication.	 The learner is guided to: watch and listen to videos of students reading fluently and discuss what makes them good readers search online and offline for different reading fluency strategies such as previewing and predicting, skimming, scanning, and ignoring unknown words and share with peers watch or listen to sample reading clips and simulate the model reading as they apply reading strategies, practise, with peers, timed reading, accurate reading, and reading with expression on issues like tourist attraction sites in Kenya 	How can you improve your reading fluency?



 assess peers' reading based on the aspects of fluency – accuracy, speed, reading record sample readers in class and save the recordings on a digital device discuss the importance of reading
fluently.

- Self-efficacy is achieved as the learners gains confidence in reading by applying fluency strategies.
- Citizenship is developed as the learner reads about tourist attraction sites in Kenya promoting national responsibility.

Pertinent and Contemporary Issues (PCIs)

- Effective Communication is enhanced as the learner develops competence in fluency as a reading skill.
- Environmental Education is enhanced as the learner reads about tourist attraction sites in Kenya.

Values:

• Unity is achieved as the learner strives to achieve a common goal while practising, with peers, timed reading, accurate reading, and reading with expression.

Link to other subjects:

• The learner relates the concept of reading fluency to the teaching of comprehension in Kiswahili.



Strand	Sub Strand	Specific Learning Outcomes	Suggested Learning Experiences	Key Inquiry Question(s)
15.3 Grammar in Use	15.3.1 Affirmative and Negative Sentences (2 lessons)	By the end of the sub strand, the learner should be able to: a) differentiate between affirmative and negative sentences in spoken and written contexts, b) construct affirmative and negative sentences in varied contexts, c) acknowledge the expressive role of sentences in effective communication.	 The learner is guided to: search online and offline for the differences between affirmative and negative sentences and share them with peers, role-play a dialogue with affirmative and negative sentences and record themselves, watch/listen to a conversation on issues like tourist sites in Kenya and pick out the affirmative and negative sentences, sort jumbled up sentences into affirmative and negative sentences construct affirmative and negative sentences, 	 When do we use affirmative statements? When do we use negative statements? Why is it important to use the right sentence when saying something?

 share sentences made in the form of charts for peer review, write a short story or dialogue on an issue like tourist attraction sites in Kenya using affirmative and negative
sentences.

Core competencies to be developed:

- Citizenship: using critical inquiry as learners make affirmative and negative sentences on the tourist attraction sites in Kenya.
- Digital literacy is developed as learners uses digital devices to search online and offline for the differences between affirmative and negative sentences and shares them with peers.

Pertinent and Contemporary Issues (PCIs)

- Citizenship Education is enhanced through texts on tourist sites in Kenya.
- Creative Thinking is enhanced as learners create dialogue and stories using declarative sentences.
- Friendship Formation is developed as the learners ask and answer questions and state facts with their peers

Values:

- Unity is enhanced as learners share sentences made in the form of charts for peer review
- Patriotism is enhanced as the learner nurtures love for own country by reading texts on tourist attraction sites.

Link to other subjects:

• The learner relates the concept of affirmative and negative sentences to their learning of language use in Kiswahili.



Strand	Sub Strand	Specific Learning	Suggested Learning Experiences	Key Inquiry	
		Outcomes		Question(s)	
15.4 Reading	15.4.1 Poetry (2 lessons)	By the end of the sub strand, the learner should be able to: a) identify the subject matter of a poem b) analyse ideas in the poem c) reiterate the role of poetry in passing information.	 The learner is guided to: collaborate with peers to recite poems for enjoyment and outline the subject matter, search online and offline for ways of determining ideas in a poem, such as studying the title, the persona, the events, and the choice of words, discuss how the use of repetition and other styles can help bring out the ideas in the poem, collaborate with peers to pick a poem and identify the ideas brought out and share their findings with peers through charts or graphic organisers for review, 	 Why would you use a poem instead of a story to pass information? What makes a poem interesting to read? What kind of ideas can one convey using a poem? 	



	dramatise a poem displaying ideas generated from it using placards and record their performances.
--	---

Core Competencies to be developed:

- Problem Solving: finding extra information as learners search online and offline for ways of determining ideas in a poem
- Critical thinking: following simple instructions as learners dramatise a poem displaying ideas generated from it using placards and record their performances

Pertinent and Contemporary Issues (PCIs)

• Life Skills Education: decision making enhanced as learners evaluate which ideas a poem conveys.

Values:

• Peace: enhanced as learners share their findings and provide positive feedback.

Link to other subjects:

• Poetry recitation and performance of poems relates to the learning of performance techniques in Kiswahili and Creative Arts and Sports.



Strand	Sub Strand	Specific Learning Outcomes	Suggested Learning Experiences	Key Inquiry Question(s)
15.5 Writing	15.5.1 Functional Writing: Notices Posters (2 lessons)	By the end of the sub strand, the learner should be able to: a) outline the format of presenting notices and posters b) design notices and posters on current issues c) acknowledge the role of notices and posters in disseminating information.	 The learner is guided to: collect posters and notices online or offline tourist attraction sites in Kenya and display them in class, brainstorm the format for presenting notices and posters, study samples of notices and posters presented in class and label features of format, differentiate between a poster and a notice in writing. discuss and select issue(s) that can be addressed by notices and posters including matters relating to tourist attraction sites in Kenya, design a notice and a poster on the selected issue using the 	What kind of messages do posters convey?



model format and display for
peer review,
 keep the revised notice and
poster in their portfolio.

Core Competencies to be developed:

- Learning to learn is enhanced as the learner organises own learning by designing notices, and posters on a selected issue using the modelled format
- Citizenship is developed as the learner demonstrates cultural awareness and heritage by collecting posters and notices on tourist attraction sites in Kenya

Pertinent and Contemporary Issues (PCIs)

- Effective Communication is achieved as the learner designs different notices and posters on selected issues.
- Problem Solving is enhanced as the learner identifies community needs to be displayed on posters.

Values:

- Patriotism is enhanced as the learner designs posters on tourist attraction sites and community issues.
- Responsibility is enhanced as the learner organises their own learning in designing notices and posters.

Link to other subjects:

• The learner relates the skill of making posters to other learning areas such as in Creative Arts and Sports.



GUIDELINES FOR INTEGRATING CSL AT JUNIOR SCHOOL

Guidelines for Grade 7 Community Service-Learning Project

Introduction

Community Service Learning (CSL) is an experiential learning strategy that integrates classroom learning and community service to enable learners reflect, experience and learn from the community. The CSL activity is hosted as a strand in Social Studies. The Social Studies teacher will be expected to coordinate teachers from other learning areas to carry out the integrated CSL class activity. Learners will be expected to apply knowledge, skills, attitudes and values from the different Learning Areas to undertake the integrated CSL class activity. Learners will undertake **one common** integrated class CSL activity following a 6-step milestone approach that is:

Milestone	Description
Milestone 1	Problem Identification Learners study their community to understand the challenges faced and their effects on community members.



Milestone 2	Designing a solution Learners create an intervention to address the challenge identified.
Milestone 3	Planning for the Project Learners share roles, create a list of activities to be undertaken, mobilise resources needed to create their intervention and set timelines for execution
Milestone 4	Implementation The learners execute the project and keep evidence of work done.
Milestone 5	Showcasing /Exhibition and Report Writing Exhibitions involve showcasing learners' project items to the community and reflecting on the feedback Learners write a report detailing their project activities and learnings from feedback



Reflection
Learners review all project work to learn from the challenges faced.
They link project work with academic concepts, noting how the concepts enabled them to do their project as
well as how the project helped to deepen learning of the academic concepts.

Assessment of CSL integrated Activity

Assessment for the integrated CSL activity will be conducted formatively. The assessment will consider both the process and end product. This entails assessing each of the milestone stages of the integrated CSL class activity. It will focus on 3 components namely: skills from various learning areas applied in carrying out the activity, core competencies developed and values nurtured.



ASSESSMENT RUBRICS





Page | 153

LANGUA GE	INDICATORS	EXCEEDING EXPECTATION (4)	MEETING EXPECTATIONS (3)	APPROACHING EXPECTATIONS (2)	BELOW EXPECTATION (1
SKILLS					
Listening	Ability to select main ideas, details and general idea from listening	Selects main ideas, details and general information from listening texts in varied contexts	Selects main ideas, details and general information from listening texts	Selects only main ideas but leaves out details from listening text	Selects only general is from listening contex
Speaking	Ability to use stress, intonation and articulate vowel and consonant sound to convey meaning correctly	Uses stress, intonation and articulates vowel and consonant sounds extensively to convey meaning correctly	Uses stress, intonation and articulates vowel and consonant sounds to convey meaning correctly	Occasionally uses stress, intonation and articulates some vowel and consonant sounds to convey meaning	Hardly uses stress, intonation but occasionally articulat some vowel and consonant sounds
	Ability to use polite expressions, turn-taking and courteous interruption in conversations	Uses polite expressions, turn taking and courteous interruption extensively in conversations	Uses polite expressions, turn taking courteously interrupts in conversations	Occasionally uses polite expressions, turn taking and courteous interruption in conversations	Hardly uses polite expressions, turn taki and courteous interruption in conversations
	Ability to make oral presentations, perform narratives and participate in interviews	Intensively makes oral presentations, exceptionally performs narratives and participates in interviews	Makes oral presentations, performs narratives and participates in interviews	Makes oral presentations, performs narratives but does not participate in interviews effectively	Makes oral presentation performs narratives a participates in interviewith guidance

Reading	Ability to read 100	Reads 100 words per	Reads 100 words per	Reads 50 words per	Reads less than 30 w
	words per minute,	minute in varied texts,	minute, accurately and	minute, with hesitations	per minute with diffi
	accurately and with	accurately and with	with expressions.	and lacks appropriate	and without appropri
	expressions.	expressions. Pauses are		expressions in some	expressions.
		natural and has a native-		instances	
		speaker like tendencies			
	Ability to read for	Reads for meaning, details	Reads for meaning,	Reads for meaning and	Reads only for mean
	meaning, details and	and makes inferences from	details and makes	details but does not make	but not details and do
	makes inferences	varied texts	inferences.	inferences	not make references.
	Ability to analyse,	Analyses poems, class	Analyses poems and	Analyses poems and class	Analyses only poems
	poems, class reader	reader. Evaluates attitude of	class reader	reader that have been	class reader with visi
		the speaker and brings out		practised	
		mood in varied texts			
Grammar	Ability to use nouns,	Uses nouns, pronouns,	Uses nouns, pronouns,	Uses nouns, pronouns,	Uses nouns, pronoun
	pronouns, verbs,	verbs, adjectives and	verbs, adjectives and	verbs, adjectives and	verbs, adjectives and
	adjectives, and	conjunctions in a variety of	conjunctions in texts	conjunctions in texts but	conjunctions in texts
	conjunctions in texts	texts and with precision		makes a few errors	multiple errors
	Ability to apply the	applies the present and past	Applies the present and	Applies the present and	Applies the present a
	present and past tenses	tenses in varied sentences	past tenses in sentences	past tenses but at times	past tenses with
		and contexts		confuses the two	assistance
Writing	Ability to write texts	Writes texts legibly and	Writes texts legibly and	Attempts to write texts	Writes texts legibly a
-	neatly and legibly	neatly with a lot of	neatly	legibly and neatly	neatly with assistance
		creativity			
	Ability to punctuate	Uses capital letters,	Uses capital letters,	Uses capital letters,	Uses capital letters,
	texts correctly	commas, full stops and	commas, full stops and	commas, full stops and	commas, full stops a



				_
	paragraphing techniques	paragraphing	paragraphing techniques	paragraphing techniq
	exceptionally	techniques	but makes a number of	but makes many erro
			errors	
Organisation of writing	Exhibits an exceptionally	Exhibits a logical	Attempts to provide a	Exhibits little sense of
in varied texts	clear and logical sequence,	sequence, there is a	logical sequence, there is	order and provided a
	there is a sense of unity and	sense of unity and	some sense of beginning,	series of separate
	order	order, there is a sense	middle and ending and	sentences and
	throughout, there is a clear	of beginning, middle	some smooth transition	disconnected ideas ar
	sense of beginning, middle	and ending and makes	between ideas when	is difficult to follow
	and ending and makes	smooth transition	writing narrative,	writing narrative,
	smooth transition between	between ideas when	descriptive, friendly	descriptive, friendly
	ideas when writing	writing narrative,	letters, posters and	letters, posters and
	narrative, descriptive,	descriptive, friendly	notices	notices
	friendly letters, posters and	letters, posters and		
	notices	notices		





Listening and Speaking	Reading	Grammar in Use	Writing Skills



- Oral reading or dictation recitations
- Role play
- Debates
- Oral interviews
- Dialogues
- Oral discussions
- Oral presentations
- Public speaking
- Peer assessment
- Self-assessment and standardised listening assessments

- Reading aloud
- Dictation
- Oral interviews
- Question and answer
- Learner summaries of what they read
- Learner journals
- Learner portfolios
- Peer assessment
- Self-assessment and standardised reading assessments
- Keeping a record of books read

- Tasks such as multiple choice
- Discrimination
- Gap-filling
- Short-answer
- Dialogue-completion, information gap
- Role play
- Simulation
- Matching tasks
- Substitution tables
- Word games
- Puzzles

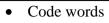
- Learner journals
- Peer assessment
- Self-assessment
- Portfolio
- dictation
- Standardised writing assessment



APPENDIX 2 SUGGESTED LEARNING RESOURCES

Non-digital	Digital
Dictionaries	Digital course books
 Posters 	• Games
Models	• Songs
Workbooks	Digital storybooks
Manilla papers	Pictures and photographs
Word trees	• Journals
Storybooks	Electronic and digital devices
Poetry books	Electronic or online dictionaries
Pictures and photographs	 Flashcards
Newspapers	• Charts
Magazines	Video clips
Junior Encyclopaedia	Audio-visual resources
• Journals	Other web resources
Course books	
Diorama	
• Flashcards	
Word wheels	
Word puzzles	





• Charts and realia



APPENDIX 3: SUGGESTED NON-FORMAL ACTIVITIES

Listening and Speaking	Reading	Grammar in Use	Writing Skills
 Participation in poetry recitations during music and drama festivals Interclass or club debating contests Improve vocabulary, speech, and values through Christian union, Catholic Action, Muslim, and Hindu associations Come up with speeches and deliver them during prize-giving days, school assemblies, among others to enhance fluency. Participate in music festivals to hone communication and listening skills 	 Reading news during assemblies and other school functions Virtual tours using Google maps and establishing the direction of various locations using Google maps Collecting different forms of oral literature from their community for a school magazine. Showcasing short plays, conversational poems, or choral verses within or without the school Participating in Journalism Club activities to improve reading 	 Essay writing competitions on different topics Hot seating sessions to enhance their language competence Language symposiums to sharpen their language capacity Word-based sports or games, for example, crossword puzzles or scrabble Shadowing language users Language drills Announcement posters and advertising of school activities as a practise 	 Essay writing competitions Writing clubs, journalism clubs, and compiling articles for the school magazine to nurture writing talent. Interclass or school Spelling contests Letter writing drills Mentorship in writing Report writing based on activities such as school sports and games



